
Ordinary Council Meeting

Minutes for Monday 22 July 2013

CONFIRMED





INDEX

1.0	OFFICIAL	OPENING	4
2.0	ATTENDA	NCE, APOLOGIES AND LEAVE OF ABSENCE PREVIOUSLY APPROVED	4
3.0	PUBLIC Q	UESTION TIME	5
4.0	PETITION	IS/DEPUTATIONS	5
5.0	APPLICAT	TONS FOR LEAVE OF ABSENCE	5
6.0	CONFIRM	ATION OF MINUTES OF PREVIOUS MEETING	5
7.0	ANNOUNG	CEMENTS BY THE PERSON PRESIDING WITHOUT DISCUSSION	6
3.0	MATTERS	FOR WHICH MEETING MAY BE CLOSED	6
9.0	DISCLOSU	JRE OF INTERESTS	7
10.0	REPORTS	TO COUNCIL	7
10.1	DEVELOP	MENT & INFRASTRUCTURE SERVICES COMMITTEE REPORT	8
	10.1.1 10.1.2	Adoption of Development & Infrastructure Services Committee Report D&I 41 Application to Keep More Than Two Dogs – Lot 105 (47) Oxford Court, Maida Vale	
	10.1.3	D&I 42 PROPOSED PEDESTRIAN ACCESS WAY CLOSURE – BONGIOVANNI COURT AND PRUITI CRESCENT, LESMURDIE	
	10.1.4	D&I 43 Local Planning Scheme No. 3 Amendment - Rezone from Public Purpose to Special Rural and Additional Uses – Lot 7 (25) and Lot 4255 (29) Lewis Road, Wattle Grove	
	10.1.5	D&I 44 HILLS ORCHARD STUDY REVIEW (2013)	
	10.1.6	D&I 45 Request to Modify Conditions – The Parking of One Commercial Vehicle - Lot 57 (5B) Goodall Street, Lesmurdie	10
10.2	CORPORA	TE & COMMUNITY SERVICES COMMITTEE REPORT	11
	10.2.1 10.2.2 10.2.3 10.2.4 10.2.5 10.2.6	ADOPTION OF CORPORATE & COMMUNITY SERVICES COMMITTEE REPORT	11 11 12 12
10.3	CHIEF EX	ECUTIVE OFFICER REPORTS	14
	10.3.1 10.3.2 10.3.3 10.3.4 10.3.5	PROPOSED REMEDIATION OF CONTAMINATED LANDFILL SITE - LOT 20 ADELAIDE STREET, HAZELMERE (CITY OF SWAN)	27 48 53
11.0	MOTIONS	OF WHICH PREVIOUS NOTICE HAS BEEN GIVEN	71
12.0	QUESTIO	NS BY MEMBERS WITHOUT NOTICE	71
13.0	QUESTIO	NS BY MEMBERS OF WHICH DUE NOTICE HAS BEEN GIVEN	71
14.0	URGENT I	BUSINESS APPROVED BY THE PERSON PRESIDING OR BY DECISION	71
15.0	MEETING	CLOSED TO THE PUBLIC	71
16.0	CLOSURE		71



MINUTES

1.0	OFFICIAL OPENING
1.0	OFFICIAL OPENING

1.1 The Chairman opened the meeting at 6.35pm and welcomed Councillors, Staff and Members of the Public Gallery.

2.0 ATTENDANCE, APOLOGIES AND LEAVE OF ABSENCE PREVIOUSLY APPROVED

2.1 Attendance

Councillors

Sue Bilich (Chairman) (Shire President) North Ward Noreen Townsend South West Ward Allan Morton South West Ward South East Ward Frank Lindsey John Giardina South East Ward Martyn Cresswell North West Ward **Bob Emery** North West Ward Dylan O'Connor North West Ward

Members of Staff

Chief Executive Officer Rhonda Hardy Clayton Higham Director Development & Infrastructure Services Darrell Forrest Manager Governance **Andrew Fowler-Tutt** Manager Development Services Manager Infrastructure Operations Sam Assaad Rajesh Malde Manager Financial Services Manager Commercial Services Warwick Carter **Coordinator Public Relations** Nicole O'Neill **Executive Assistant** Michelle Clark Kristy McGuire **Acting Governance Officer**

Members of the Public 4

Members of the Press 1

2.2 Apologies

Councillors

Cr Margaret Thomas

Cr Justin Whitten

Cr Geoff Stallard

Cr Simon Di Rosso

North Ward

South West Ward

South East Ward

North Ward

2.3 Leave of Absence Previously Approved

Nil.

3.0 PUBLIC QUESTION TIME

A period of not less than 15 minutes is provided to allow questions from the gallery on matters relating to the functions of Council. For the purposes of Minuting, these questions and answers are summarised.

- 3.1 <u>Mr Barry Bennett D&I 45, The Parking of One Commercial Vehicle Lot 57</u> (5B) Goodall Street, Lesmurdie
- Q. In relation to the bus parking at 5B Goodall Street Lesmurdie, Council resolution was to install adequate screening or move the vehicle to another area. The owners have moved the bus to the rear corner and covered it with a green tarpaulin. The owner then requested Mr Bennett to sign a letter acknowledging that he was happy with the new position. Can you please advise if the bus is to be moved or screened?
- A. The Director of Development & Infrastructure Services advised that the extension of the original resolution expires on 23 July 2013 and as far as he is aware there has been no request from the bus owner to relocate the bus from the original position. Shire officers will follow up with the owner on 23 July 2013.

4.0 PETITIONS/DEPUTATIONS

4.1 Nil.

5.0 APPLICATIONS FOR LEAVE OF ABSENCE

5.1 Nil.

6.0 CONFIRMATION OF MINUTES OF PREVIOUS MEETING

6.1 <u>RESOLVED OCM 94/2013</u>

That the Minutes of the Ordinary Council Meeting held on 24 June 2013 are confirmed as a true and accurate record of the proceedings.

Moved: Cr John Giardina

Seconded: Cr Bob Emery

Vote: CARRIED UNANIMOUSLY (8/0)

6.2 <u>RESOLVED OCM 95/2013</u>

That the Minutes of the Special Council Meeting held on 24 June 2013 are confirmed as a true and accurate record of the proceedings.

Moved: Cr Noreen Townsend

Seconded: Cr Allan Morton

Vote: CARRIED UNANIMOUSLY (8/0)

6.3 <u>RESOLVED OCM 96/2013</u>

That the minutes of the Special Council Meeting held on 27 June 2013 are confirmed as a true and accurate record of the proceedings, subject to the following change:

Resolution SCM 87/2013, Part 1. iii. Section 5.56 to be amended to Section 5.36.

Moved: Cr Frank Lindsey

Seconded: Cr John Giardina

Vote: CARRIED UNANIMOUSLY (8/0)

6.4 RESOLVED OCM 97/2013

That the minutes of the Special Council Meeting held on 8 July 2013 are confirmed as a true and accurate record of the proceedings.

Moved: Cr Dylan O'Connor

Seconded: Cr John Giardina

Vote: CARRIED UNANIMOUSLY (8/0)

7.0 ANNOUNCEMENTS BY THE PERSON PRESIDING WITHOUT DISCUSSION

Nil.

8.0 MATTERS FOR WHICH MEETING MAY BE CLOSED

8.1 **10.2.6 (C&C 48) CONFIDENTIAL ITEM – Forrestfield United Soccer Club (Inc) – Request for Financial Assistance** and (Confidential Attachment 1)

Provided under separate cover.

Reason for Confidentiality – Local Government Act 1995 S5.23 (2) (c) a contract entered into, or which may be entered into, by the local government and which relates to a matter to be discussed at the meeting.

9.0 DISCLOSURE OF INTERESTS

9.1 **Disclosure of Financial and Proximity Interests**

- a. Members must disclose the nature of their interest in matters to be discussed at the meeting. (Sections 5.60B and 5.65 of the *Local Government Act 1995.*)
- b. Employees must disclose the nature of their interest in reports or advice when giving the report or advice to the meeting. (Sections 5.70 and 5.71 of the *Local Government Act 1995*.)
- 9.1.1 Nil.

9.2 Disclosure of Interest Affecting Impartiality

- a. Members and staff must disclose their interest in matters to be discussed at the meeting in respect of which the member or employee had given or will give advice.
- 9.1.2 Nil.

10.0 REPORTS TO COUNCIL

Please Note: declaration of financial/conflict of interests to be recorded prior to dealing with each item.

Declaration of financial / conflict of interests to be recorded prior to dealing with each item.

10.1 Development & Infrastructure Services Committee Report

10.1.1 Adoption of Development & Infrastructure Services Committee Report

RESOLVED OCM 98/2013

Voting Requirements: Simple Majority

That recommendations D&I 41 to D&I 45 inclusive, contained in the Development & Infrastructure Services Committee Report of 8 July 2013, be adopted by Council en bloc.

Moved: Cr John Giardina

Seconded: Cr Dylan O'Connor

Vote: CARRIED UNANIMOUSLY (8/0)

10.1.2 D&I 41 Application to Keep More Than Two Dogs – Lot 105 (47) Oxford Court, Maida Vale

EN BLOC RESOLUTION OCM 98/2013

That Council:

1. Pursuant to Clause 3.2 of the Shire of Kalamunda Dogs Local Law 2010 made under Section 26(3) of the *Dog Act 1976*, grant the exemption to the application of Lot 105 (47) Oxford Court, Maida Vale to keep three dogs on this property.

10.1.3 D&I 42 Proposed Pedestrian Access Way Closure – Bongiovanni Court and Pruiti Crescent, Lesmurdie

EN BLOC RESOLUTION OCM 98/2013

That Council:

1. Recommends to the Department of Planning that the request to close the Pedestrian Access Way abutting Lots 30 (7) and 31 (6) Bongiovanni Court, Lot 43 (331) Lesmurdie Road, Lot 42 (21) Rootes Road and Lot 195 (45) Pruiti Crescent, Lesmurdie, be supported as it is not considered to be of importance in the local pedestrian/cyclist network.

10.1.4 D&I 43 Local Planning Scheme No. 3 Amendment - Rezone from Public Purpose to Special Rural and Additional Uses – Lot 7 (25) and Lot 4255 (29) Lewis Road, Wattle Grove

EN BLOC RESOLUTION OCM 98/2013

That Council:

1. Initiates the amendment to Local Planning Scheme No. 3, in accordance with the following:

PLANNING AND DEVELOPMENT ACT 2005 RESOLUTION DECIDING TO AMEND A LOCAL PLANNING SCHEME

SHIRE OF KALAMUNDA
LOCAL PLANNING SCHEME NO. 3
AMENDMENT NO.

Resolved that the Council in pursuance of Part 5 of the *Planning and Development Act 2005* amend the above Local Planning Scheme by:

- 1. Rezoning Lot 4255 (29) Lewis Road, Wattle Grove, from Public Purpose (Hall/Community Centre) to Special Rural.
- 2. Inserting the following into Schedule 2 (Additional Uses) of the Scheme:

No.	Description of Land	Additional Use	Conditions
A 49	Lot 7(25) and Lot 4255 (29) Lewis Road, Wattle Grove	Community Purpose and Place of Worship.	Uses are not permitted unless approval is granted by Council ("D").

The amendment documents being adopted by Council and the Amendment being formally advertised for 42 days in accordance with the provisions of the *Town Planning Regulations 1967*, without reference to the Western Australian Planning Commission.

10.1.5 D&I 44 Hills Orchard Study Review (2013)

EN BLOC RESOLUTION OCM 98/2013

That Council:

1. That this Report lay on the table for one month to enable Councillors to consult with members of the community regarding any possible amendments to the Report.

10.1.6 D&I 45 Request to Modify Conditions – The Parking of One Commercial Vehicle - Lot 57 (5B) Goodall Street, Lesmurdie

EN BLOC RESOLUTION OCM 98/2013

That Council:

- 1. Modifies condition 'h' and 'i' of its approval for one commercial vehicle, a Bedford Bus (registration number 1CPU 256), to continue to park at Lot 57 (5B) Goodall Street, Lesmurdie, to the following:
 - h. Screening being erected on the subject lot adjacent to the dividing fence adjoining Lot 57 (9) Goodall Street, Lesmurdie to the Shire's satisfaction. The screening is to be erected within **28** days of the date of approval and is to be maintained thereafter by the landowner.
 - i. Should the screening set out above in Clause h not be erected within **28** days of the approval to Council's satisfaction then this approval will lapse.
- 2. Advises the landowners of Lot 57 (5B) Goodall Street, Lesmurdie that no further extensions to the 28 day deadline will be granted.

10.2 Corporate & Community Services Committee Report

10.2.1 Adoption of Corporate & Community Services Committee Report

RESOLVED OCM 99/2013

Voting Requirements: Simple Majority

That the recommendations C&C 44 to C&C 48 inclusive, contained in the Corporate & Community Services Committee Report of 15 July 2013, except withdrawn item C&C 48, be adopted by Council en bloc.

Moved: Cr Noreen Townsend

Seconded: Cr Bob Emery

Vote: CARRIED UNANIMOUSLY (8/0)

10.2.2 C&C 44 Debtors and Creditors Reports for the Period Ended 30 June 2013

EN BLOC RESOLUTION OCM 99/2013

That Council:

- 1. Receives the outstanding debtors (Attachment 1) and creditors (Attachment 2) reports for the period ended 30 June 2013.
- 2. Receives the list of creditors paid during the period 24 May to 27 June 2013 (Attachment 3) in accordance with the requirements of the Local Government (Financial Management) Regulations 1996 (Regulation 13).
- 3. Receives the list of payments made from the Trust Accounts in June 2013 as noted in point 12 above in accordance with the requirements of the Local Government (Financial Management) Regulations 1996 (Regulation 12).

10.2.3 C&C 45 Rates Debtors Report for the Period Ended 30 June 2013

EN BLOC RESOLUTION OCM 99/2013

That Council:

1. Receives the rates debtors report for the period ended 30 June 2013 (Attachment 1).

10.2.4 C&C 46 Darling Range Master Plan

EN BLOC RESOLUTION OCM 99/2013

That Council:

- 1. Receives the Darling Range Master Plan as (Attachment 1).
- 2. Notes capital projects identified within the Darling Range Master Plan will be submitted to Council for determination of priorities for inclusion within its long term financial plans and subsequent annual budget deliberation process.

10.2.5 C&C 47 Reserve 33221 Swan Road, High Wycombe – Monitoring

EN BLOC RESOLUTION OCM 99/2013

That Council:

- 1. Notes the low usage rates of Reserve 33221 Swan Road High Wycombe, as outlined in Attachment 1.
- 2. Defers making a decision on the future or Reserve 33221 until the recommendations of the Public Open Space Strategy are received.

For Separate Consideration

Item C&C 48 was withdrawn as an Absolute Majority is required.

10.2.6 CONFIDENTIAL ITEM – Forrestfield United Soccer Club (Inc) – Request for financial Assistance

RESOLVED OCM 100/2013

Voting Requirements: Absolute Majority

That Council:

- 1. Pursuant to S6.8(1)(b) of the *Local Government Act 1995* amends the 2013/2014 budget to allocate an amount of \$11,847.94 to the Forrestfield United Soccer Club loan payment.
- 2. Enters into an agreement with the Forrestfield United Soccer Club to pay an amount of \$11,847.94 plus Perth CPI per annum, to the Shire no later than the year following the finalisation of the Treasury loan (2029).

Moved: Cr Noreen Townsend

Seconded: Cr Dylan O'Connor

Vote: CARRIED UNANIMOUSLY / ABSOLUTE MAJORITY (8/0)

10.3 CHIEF EXECUTIVE OFFICER REPORTS

Declaration of financial / conflict of interests to be recorded prior to dealing with each item.

10.3.1 Proposed Remediation of Contaminated Landfill Site - Lot 20 Adelaide Street, Hazelmere (City of Swan)

Previous Items Nil

Responsible Officer Director Development & Infrastructure Services

Service Area Development Services

File Reference AD-01/GEN
Applicant Rowe Group
Owner Hazelland Pty Ltd

Attachment 1 Precinct 8 - HEA South Buffer Attachment 2 Site Plan - Remediation Works

Attachment 3 Figure 9 in the draft document - Vehicle Access

Route for Waste Transfer

PURPOSE

1. To provide comment to the City of Swan regarding the Proposed Remediation of Contaminated Landfill Site at Lot 20 Adelaide Street, Hazelmere.

BACKGROUND

2. Land Details:

Land is located in the City of Swan on the northern border of the residential suburb of High Wycombe.

Land Area:	17.68 ha
City of Swan Local Planning Scheme 17 Zone:	General Rural
Metropolitan Regional Scheme Zone:	Rural

Locality Plan

3.



- 4. The subject land is zoned Rural under the MRS and General Rural under the City of Swan's Local Planning Scheme No. 17. The subject land is within Precinct 8 of the Hazelmere Enterprise Area Structure Plan ("HEASP") (Attachment 1). The Minister for Planning has initiated an amendment to allow for the rezoning of the land under the MRS in the Precinct 8 of HEASP from Rural to Urban.
- 5. The land use intent of Precinct 8 of the HEASP is to facilitate composite residential/light industrial lots and light industrial activities with the residential component facing Adelaide Street and light industrial activities to the rear.
- 6. The HEASP proposes that the land within the Precinct 8 be zoned Special Use under City of Swan LPS 17. The objective of Precinct 8 is to protect the amenity of the residential area to the south of Adelaide Street and encourage segregation of residential and industrial traffic. The intent of the Local Structure Plan for Precinct 8 should address, amongst other requirements, remediation of the contaminated site.

DETAILS

- 7. The subject site is a disused landfill facility classified as "Contaminated Remediation Required" under the *Contaminated Sites Act of Western Australia 2003.*
- 8. An Application for Approval to Commence Development- Proposed Remediation Work has been lodged with the City of Swan. The City of Swan referred the application to the Shire of Kalamunda for comment. The closing date for the submission is 23 July 2013.
- 9. The Development Application seeks to remediate the subject site in accordance with the proposed Site Plan Remediation Works "the Plan" (Attachment 2). The objectives are to ensure that environmental requirements are complied with, to minimise adverse environmental and human health effects during the remediation operation, and to outline the responsibilities and procedures in preparing the site for its future use.
- 10. The remedial plan will also provide a framework for the contractor to be able to confirm the compliance of this proposal with various policies and requirements and to provide the community with the evidence of the management of the project in an environmentally acceptable manner.
- 11. Remediation will involve excavation of the entire site. It will include the processing of existing landfill as well as, processing of construction and demolition waste for reuse as a fill, and filling the site with the capping layer of clean fill. Refer (Attachment 2) Site Plan Remediation Works.
- 12. The Site Plan Remediation Works (Attachment 2) addresses in some detail the following proposed work components:
 - Soil tracking management (on-site and off-site).
 - Soil handling management (on-site and off-site).
 - Asbestos management.

- Truck movement management.
- Water contamination management.
- Air quality, dust and emissions management.
- Noise management.
- General waste management.
- Chemicals and dangerous good management.
- Occupational health and safety.
- Incidents and complaints management.
- 13. It is anticipated that the remediation works will take up to five years to complete. The operation times for the works are proposed to be:

 Monday to Friday from 7.00am to 5.30pm and Saturday from 8.00am to 4.00pm.
- 14. Monitoring of the remediation works will be under taken by the proponent's project manager in consultation with Department of Environment and Regulation ("DER"). As part of this process an independent auditor will be employed to monitor the remediation works and report to DER in accordance with the provision of the *Contaminated Sites Act of Western Australia 2003*.

STATUTORY AND LEGAL CONSIDERATIONS

- Due to the cost of the proposed remediation works (\$8m) the development proposal will be determined by the Metropolitan East Joint Development Assessment Panel ("MEJDAP").
- 16. The proposal will be assessed by the City of Swan in accordance with the provisions of Town Planning Scheme No. 17. Following consideration of the proposal by the City of Swan, the application will be forwarded to the MEJDAP for determination.
- 17. Under the requirements of the Environmental Protection Act and Regulations the applicant will have to submit an Application for Works Approval to enable the site to operate as a Resource Recovery and Remediation Facility and a Soil Acceptance and Amendment Facility for the duration of the remediation.

POLICY CONSIDERATIONS

18. Nil.

COMMUNITY ENGAGEMENT REQUIREMENTS

- 19. The request for a submission in relation to this Development Application was sent to the Shire of Kalamunda by the City of Swan as a part of the consultation process.
- 20. It is understood that only the affected residents fronting Adelaide Street were informed of the proposal and requested to comment, in this first instance. Consequently the Shire wrote to all affected landowners within a 600m radius of the site requesting they provide comment to the City of Swan on the proposed remediation works.

21. Further community consultation will be undertaken to affected residents by the proponent in consultation with DER on the proposed Remediation Plan prior to the approval of the DER. The community consultation will be undertaken in accordance with the community consultation guideline prepared by DER for the management of contaminated sites.

FINANCIAL CONSIDERATION

22. Nil.

STRATEGIC COMMUNITY PLAN

Strategic Planning Alignment

23. Nil.

SUSTAINABILITY

Social Implications

24. It is considered that this application is likely to have a significant impact on the amenity and potentially the occupants' health of a number of residences in the vicinity of the proposal, in particular the residences located to the South of Adelaide Street from heavy vehicle movements, noise and air quality issues from processing of construction and demolition waste.

Economic Implications

25. Nil.

Environmental Implications

- 26. This site was used for sand mining between 1978 and 1982 and excavated to a depth of up to 4m below natural ground. The site was subsequently used for the dumping of the following materials:
 - Landfill with inert building waste.
 - Car bodies and drums.
 - Asbestos sheets.
 - Recycling sludge containing hydrocarbons.
 - Emulsion factory wastes.
 - Drums of kerosene.
 - Bitumen.
 - Pesticide contaminated soils.
 - Hospital waste to a level of up to 8 m above ground.
- 27. The removal of these materials will have significant environmental benefits for the subject site and its environs.

RISK MANAGEMENT CONSIDERATIONS

28.

Risk	Likelihood	Consequence	Action/Strategy
Vehicle Access City of Swan to support vehicle access via Adelaide Street in the event that access through Lot 152 is not achieved.	Medium	High	Ensure comprehensive submission is provided to the City of Swan outlining the concerns of the Shire.
Noise Noise level associated with machinery undertaken various works likely to exceed acceptable levels	High	High	Request the City of Swan that a further noise management plan be prepared to consider noise mitigation measures to address noise levels.
Air Quality Potential for excavated material including asbestos cause odour and health impact on nearby residents	Medium	High	The potential impact and management of odour to be included in the Air Quality Management Plan. Management measures to address air quality issues to be rigorously applied by the proponent and DER. A detailed asbestos Management Plan, including management of the crushing process must be in place and approved by the DER, DOH and Shire of Kalamunda prior to works commencing.
Land Use Proposed process not compatible with zoning and land use normally acceptable under the zoning.	Medium	High	Request the City of Swan that the process of sorting, crushing and compaction process is located off site in a more appropriate location.
Groundwater Monitoring	Low	High	Ensure that groundwater contamination monitoring occurs on an ongoing basis and that the Shire of Kalamunda is informed of this process.

OFFICER COMMENT

29. In the review of the Remediation Works a number of issues that may have implications for the residents in the vicinity of the site in question have been identified.

Vehicle Access Route for Waste Transfer

- 30. The applicant states that the access to the site during the remediation works will be from Talbot Road, via Lot 152 to the north, in accordance with the agreement with the owner of Lot 152. The application proceeds to state that "In the event that temporary access via Lot 152 becomes unavailable, trucks will access the site from Stirling Crescent via Adelaide Street", (Attachment 3) Vehicle Access Route for Waste Transfer.
- This statement is very disconcerting as it leaves open a possibility for the residential street to be used for heavy industrial traffic for part or all of the duration of the remediation works that are proposed to take five years. From a planning perspective this is entirely inappropriate and will result in significant amenity impacts for residents located in the vicinity of Adelaide Street.
- 32. The Site Remediation Plan should be amended to ensure that Adelaide Street cannot be used as an alternative route. Additionally, the assurance of the continuous availability of the access from Talbot Road, through the Lot 152, should be negotiated and provided as a part of the application. Without the agreement of the owner of Lot 152, it is considered that the application should not proceed.

Noise

- The noise levels associated with the machinery used in the crushing and compaction process estimated to be received by noise sensitive premises submitted by the Acoustic Consultant Report of up to 76dBA is of concern given the expected length of the project is five years. The Noise Contour Map for excavation works supplied by Herring Storer shows that residences for 400-600m will be experiencing noise above regulation levels (45dB), with adjacent residences getting levels of up to 75dB. This is not acceptable, particularly when taking into account the five year duration of the project.
- 34. The Excavation Works exceed the assigned levels and are above levels considered reasonable for this type of work and duration based on advice from the Department of Environment Regulation. A further noise management plan is required and will need to consider measures to reduce the noise output such as temporary movable barriers, quieter equipment, no tonal reversing beepers on any equipment and scheduling noisiest operations at the least sensitive times.
- Tonality in the Transfer Station has not been addressed in the noise report submitted; this may result in noise exceeding the assigned levels.

Air Quality Management

- This Air Quality Management Plan does not include potential impact of odour on the nearby residents. Considering that there is sludge and other materials that might cause air pollution issues during excavation, the potential impact and management of these issues should be incorporated in the Air Quality Management Plan. Notwithstanding the measures in place to address air quality issues, the threat of wind-blown asbestos represents a significant issue for the Shire.
- 37. Advice received from DER indicates a significant amount of asbestos is contained in the proposed remediation site. Disturbance of the site and crushing of material has the potential to release a large amount of airborne asbestos fibres. As asbestos related diseases increase with intensity and duration of exposure this has the potential to cause significant health impacts of residents surrounding the development. A detailed asbestos management plan, including management of the crushing process, must be in place and approved by the DER, DoH and Shire of Kalamunda prior to works commencing.

Groundwater monitoring

- 38. The applicant indicates that the current groundwater is approximately between 3.7-11.7m below ground level. The applicant advises that based on the proposed redevelopment plans, the groundwater will not be intercepted during the works.
- 39. Groundwater monitoring will be implemented to assess water quality prior, during and post remediation works. It is vitally important from the Shire's perspective that groundwater contamination is monitored and reported on continually and the Shire of Kalamunda is kept informed of this process.

Land Use Activity

The applicant has stated that the process of sorting, crushing and compaction is critical to achieving an optimum grade of compacted material across the site. Acknowledging the regional planning considerations for the site, and the intent of HEASP to allow for light industrial activity, the crushing process represents a distinct land use activity which is inconsistent with the current rural zoning of the site and arguably questionable with the future light industrial zoning. Moreover, the crushing process could be undertaken off site independently of the remediation process, on land more appropriately located and zoned for such a use. It is considered therefore that proposal should not be considered until either the MRS amendment process has been finalised and the land use activity is located off site.

Community Consultation

To ensure affected residents and community groups within the Shire of Kalamunda can communicate directly with the City of Swan on any matter related to this proposal, it is recommended that a group comprising representatives from the City of Swan and DER be formed.

In summary, the proposal whilst presenting significant environmental benefits for the site and its environs could also result in significant amenity and potential health impacts for residents within the vicinity of Adelaide Street with regard to noise, odour and air quality. It is considered that the proposal should not proceed in its present form until such time as the zoning of the site has changed, the land use activity located to a more appropriately zoned site and further investigations have been undertaken to address noise and health related management of the site.

Voting Requirements: Simple Majority

A new Officer Recommendation was tabled at the meeting; which included the addition of point 6 to the recommendation. The additional point is highlighted in the following Recommendation.

RESOLVED OCM 101/2013

RECOMMENDATION

That Council:

- 1. Endorses the officer comment to be forwarded to the City of Swan in relation to the Proposed Remediation of Contaminated Landfill Site at Lot 20 Adelaide Street, Hazelmere.
- 2. Thanks the City of Swan for the opportunity to comment on the Development Application for the Proposed Remediation of Contaminated Landfill Site at Lot 20 Adelaide Street, Hazelmere.
- 3. Requests that a community consideration group comprising key stakeholders be formed to ensure all affected residents are fully informed as to the status of the proposal.
- 4. Acknowledges that whilst the remediation of the former landfill site is a preferable outcome, the Shire of Kalamunda strongly objects to a number of key elements in the application and requests that the following issues be addressed.

Vehicle Access Route for Waste Transfer

The applicant states that the access to the site during the remediation works will be from Talbot Road, via Lot 152 to the north, in accordance with the agreement with the owner of Lot 152. The applicant's submission proceeds to state that "In the event that temporary access via Lot 152 becomes unavailable, trucks will access the site from Stirling Crescent via Adelaide Street."

It is therefore requested that the Site Remediation Plan be amended to omit the statement relating to the potential use of Adelaide Street as an alternative access route to the site, as well as to delete the reference in Figure 9 of the applicant's submission. Additionally, the assurance of the continuous availability of the access from Talbot Road, through the Lot 152, should be given as a part of the application.

Noise

The noise levels estimated to be received by noise sensitive premises submitted by the Acoustic Consultant Report of up to 76dBA is concerning given the expected length of the project is five years. The Noise Contour Map for excavation works supplied by Herring Storer shows that residences for 400-600m will be experiencing noise above regulation levels (45dB), with adjacent residences getting levels of up to 75dB. This is not acceptable, particularly when taking into account the duration of the project.

The Excavation Works exceed the assigned levels and are above levels considered reasonable for this type of work and duration based on advice from the Department of Environment Regulation. A further noise management plan is required and will need to consider measures to reduce the noise output such as temporary movable barriers, quieter equipment, no tonal reversing beepers on any equipment and scheduling noisiest operations at the least sensitive times.

Tonality from the machinery used in the Transfer Station has not been addressed in the noise report submitted; this may result noise exceeding the assigned levels and will need to be investigated.

Air Quality Management

This plan does not include potential impact of odour on the nearby residents. Considering that there is sludge and other materials that might cause air pollution and health issues during excavation, these issues should be incorporated in the Air Quality Management Plan. Notwithstanding the measures in place to address air quality issues, the threat of wind-blown asbestos represents a significant issue for the Shire.

Advice received from DER indicates a significant amount of asbestos is contained in the proposed remediation site. Disturbance of the site and crushing of material has the potential to release a large amount of airborne asbestos fibres. As asbestos related diseases increase with intensity and duration of exposure this has the potential to cause significant health impacts of residents surrounding the development. A detailed asbestos management plan, including management of the crushing process, must be in place and approved by the DER, DoH and Shire of Kalamunda prior to works commencing.

Groundwater Monitoring

The applicant indicates that the current groundwater is approximately between 3.7-11.7m below ground level. The applicant advises that based on the proposed redevelopment plans, the groundwater will not be intercepted during the works.

Groundwater monitoring will be implemented to assess water quality prior, during and post remediation works. It is vitally important from the Shire's perspective that groundwater contamination is monitored and reported on continually and the Shire of Kalamunda is kept informed of this process.

Land use Activity

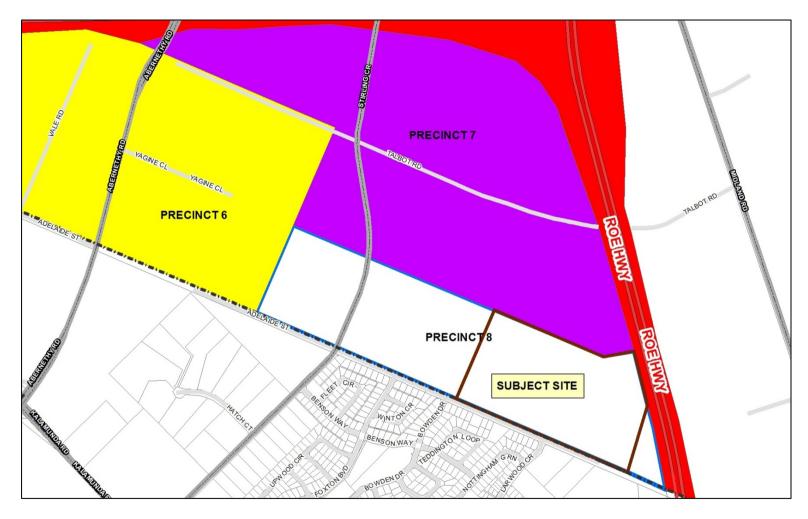
The process of stockpiling, sorting, crushing and compaction is a distinct land use activity that is inappropriate under the current rural zoning of the site and questionable under the future proposed light industrial zoning and therefore should not be supported.

- 5. Requests the Chief Executive Officer (or delegate) together with Cr O'Connor make a deputation to the Metropolitan East Joint Development Assessment Panel to express the concern of the Council regarding the application.
- 6. Request the Chief Executive Officer write to the Minister for Planning and the Minister for Environment, and their relevant agencies, expressing concern regarding the application and the proposed remediation plan.

Moved: Cr Dylan O'Connor

Seconded: Cr Martyn Cresswell

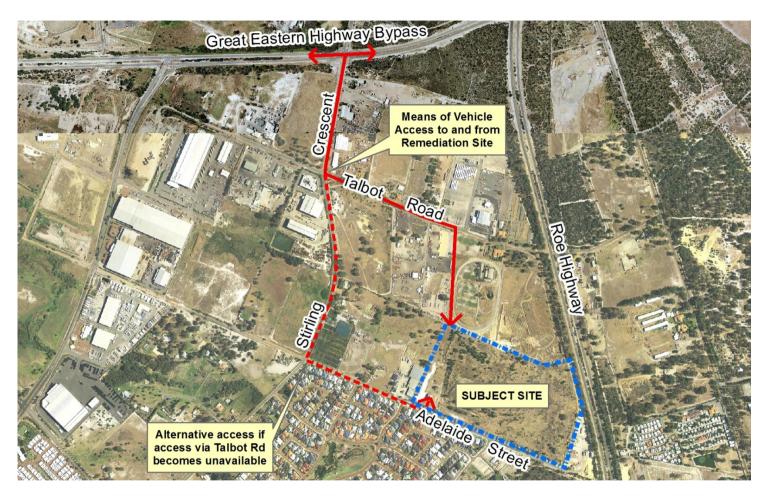
Vote: CARRIED UNANIMOUSLY (8/0)



PROPOSED REMEDIATION OF CONTAMINATED LANDFILL SITE – LOT 20 ADELAIDE STREET HAZELMERE **Precinct 8 – HEA South Buffer**



PROPOSED REMEDIATION OF CONTAMINATED LANDFILL SITE – LOT 20 ADELAIDE STREET HAZELMERE Site Plan - Remediation Works



PROPOSED REMEDIATION OF CONTAMINATED LANDFILL SITE – LOT 20 ADELAIDE STREET HAZELMERE Figure 9 in the draft document - Vehicle Access Route for Waste Transfer

Declaration of financial / conflict of interests to be recorded prior to dealing with each item.

10.3.2 Draft Monthly Financial Statements to 30 June 2013

Previous Items N/A

Responsible Officer Director Corporate & Community Services

Service Area Finance File Reference FIR-SRR-006

Applicant N/A Owner N/A

Attachment 1

Draft Statements of Financial Activity for the eleven months to 30 June 2013 incorporating the following:

- Statement of Comprehensive Income by Program
- Statement of Comprehensive Income by Nature and Type
- Statement of Cash Flow
- Statement of Financial Position
- Statement of Financial Activity (Nature or Type)
- Statement of Financial Activity (Statutory Reporting Program)
- Net Current Funding Position, note to financial statement
- Statement of Changes in Equity
- Reserves Cash/Investment Backed note to financial statement
- Investment Schedule note to financial statement

PURPOSE

1. To provide Council with financial reports on the activity of the Shire of Kalamunda with indications of performance against adopted budget.

BACKGROUND

2. The Statement of Financial Activity (Attachment 1), incorporating various substatements, has been prepared in accordance with the requirement of the *Local Government Act 1995*, *Local Government (Financial Management) Regulations 1996* (Regulation 34).

DETAILS

- 3. The *Local Government Act 1995* requires Council to adopt a percentage or value to be used in reporting variances against Budget. Council has adopted the reportable variances of 5% or \$5,000 whichever is greater.
- 4. The adopted percentage on value is applied at Program level and where applicable commentary and detail is provided where there is an excessive variance.

Financial Commentary

<u>Draft Statement of Comprehensive Income by Nature and Type for the Twelve Months to</u> 30 June 2013

5. This Statement reveals a net result of a surplus of \$527,539 against revised budget for the same period of \$1,226,128.

Revenue

- 6. Total Revenue is over budget slightly by \$39,238. This is made up as follows:
 - Rates are over budget by \$368,591. The reason for the increase is due to year end accrual bringing to account rates paid in advance which as per the Shire's accounting policy and the accounting standards needs to be booked in as revenue in the year received.
 - Operating Grants and Subsidies and Contributions, Reimbursements and Donations are under budget by \$196,255. Main variances of note were:
 - \$109,488 relates to POS contributions which the Shire has not accessed as the projects were in-complete at year end.
 - Reserve hire fees being down by \$18,912.
 - CACP packages in Community Care being lower than forecast by \$29,517. This however, will be offset by lower costs incurred.
 - Fees and Charges variance is under budget by \$57,782 which represents 0.54% of budgeted income overall. Main variances of note were being made up from:
 - Hall Hire income down by \$14,446. This income stream is dependent on users which is seasonal.
 - Income due from the Gym fees and sale of goods at Hartfield Park were down by \$32,186 due to the upgrade of the equipment resulting in the lower patronage and closure for some days to facilitate change over.
 - Refuse collection is down by \$23,611 coming from recycling of tyres and sales of tip passes being lower than estimated.
 - Interest earnings are under budget by \$89,310. This is a significant drop from budget but can be put down to two issues faced by the Shire:
 - Investment rate of return has dropped from close to 7% at the beginning of the year and now at year end earns 4% on its cash deposits.
 - The late issue of rates has resulted in shorter investment holding periods.
- 7. Other revenue is over budget by \$13,994. Most "Other Revenues" comprise of various fines and penalties which are difficult to predict. The variance is emanating from Ranger's area with a higher number of infringements issued.

Expenditure

- 8. Total expenses are under revised budget with a variance of \$51,238. This represents a total variance of 0.11% over operating expenditure budget. The significant variances within the individual categories are as follows:
 - Employment Costs are under budget by \$75,567 due to some vacant positions in various business units. This variance will change slightly as provisions are yet to be finalised.
 - Materials and Contracts is over budget by \$276,697 largely due to:
 - Over-run on the bulk verge waste collections \$357,563.
 - This has been offset by project related expenditure for example, HACC Services are down by \$308,034 as client service demand is lower than envisaged.
 - Infrastructure maintenance is higher by \$317,016 mainly in area of drainage and roads
 - Utilities were under by \$34,335 however this balance will change once all accruals are brought to account.

- Insurance expense savings of \$10,833. With all insurance costs now incurred, this amount is regarded as a true saving.
- Other expenditure is under budget by \$73,743 which is primarily due to un-utilised donations to community groups for various activities.
- 9. The interest expense is lower than budget by \$9,504 which is put down to a timing difference between amounts accrued and the budget which is based on the debenture schedule.
- 10. Depreciation, although a non-cash cost, is tracking slightly under budget, reporting a small variance of \$21,477 or 0.22% of the total depreciation budget. The category most affected is Building depreciation.

Non-Operating Grants

11. Non-Operating Grants are over budget by \$999,909. This component is made up of various infrastructure projects which are underway. It should be noted that the Abernethy Road project has experienced delays and grant monies received will now be carried forward to 2013/2014. The Shire is currently in the process of reconciling grant income to project expenditure for 2012/13.

Profit on Asset Disposals

12. There was one property disposed of in the month of June which is Lot 501 Booralie Way for \$415,000. The variance of \$1,602,189 relates to the 3 lots on Lewis Road, now due for sale in 2013/14.

<u>Draft Statement of Comprehensive Income by Program for the Twelve Months to</u> 30 June 2013

13. The overall result comments are as above and generally each Program is within accepted budget except for Community Amenities, Recreation and Culture and Transport.

Draft Statement of Financial Activity for the Twelve Months to 30 June 2013

- 14. This Statement compares the actual to date with the Revised Budget.
- 15. The results to 30 June 2013 reveal a surplus of \$5,474,607. This was mainly made up of:
 - Overall income, excluding rates, is under budget by \$1,931,542 with the bulk of the variance coming from fees and charges, profit on sale of land assets and interest income as explained above.
 - Expenditure is \$90,546 higher with the main variance in Employment Costs and Materials and Contracts. These have been commented on in point 8 of this report.
 - Rates generation is over budget and the variance of \$368,591 relates to prepaid rates as explained above in point 6.
 - Land Development for the Edney Road/Cygnet Court and Hale Road has been deferred to 2013/14 resulting is an underspend of \$3,081,060.
 - Infrastructure projects made up of roads and parks and ovals worth \$685,565 being savings or projects carried forward.
 - \$141,075 un-spent on plant and equipment budget.

These projects will need to be reviewed closely and a deferred project will only be carried forward into 2013/2014 if there is grant funding attached to the

project.

16. The current balance of \$5,474,607 is above the budget set at \$1,719,220 due to project based activities reflected above still in progress. This draft position will change as invoices and accruals are finalised for 2012/13.

Investments as at 30 June 2013

17. A total of \$21.4 million is in term deposits or online saving accounts. This represents a net decrease of \$1.4 million in cash deposits which can be related to reducing rates collection and significant increase in payment of creditors in the month of June.

The above is made of:

Municipal Funds	Reserve Funds	Trust Monies
\$8,043,177	\$2,160,827	\$11,194,202
		(includes amounts for Public
		Open Space of \$2,200,497)

- 18. The main change in deposit holdings in the month of June was the transfer of \$2.7 million from Reserves to the Municipal Fund account. This represents the amounts spent to date on capital expenditure, building maintenance and various other project related costs.
- 19. Average interest rates on term deposits have dropped as indicated previously by a cumulative 300 basis points with current investment rates dropping to 3.75% from 4.15%. Reserve Bank of Australia (RBA) has changed its cash rate from 3% to 2.75% with a negative outlook in the coming months. The cash rate is under review by the RBA as commodity prices tumble and mining firms start deleveraging workforce and assets combined with announcements from USA, Japan and Europe.
- 20. All deposits complied with the Investment Policy requirements and are no longer than 120 days.

Draft Statement of Financial Position as at 30 June 2013

- 21. Net Current Assets (Current Assets less Current Liabilities) show a positive result of \$5.12 million. The cash position has reduced slightly but is still an improved position of \$10.2 million when compared with the 2011/12 balance of \$8.2 million.
- Trade and other receivables comprise of rates and sundry debtors totalling \$2.49 million outstanding.
 - The rates balance has reduced by a further \$259,325 to \$780,675. This represents a collection rate of 98.62% to date. Debt collection strategies are being rigorously enforced to assist in collections.

- 23. Sundry debtors have reduced by \$72,012 to \$1,129,398 outstanding. Of the outstanding balance \$1,026,897 represents current debtors. The main overdue debtors are:
 - Forrestfield United Soccer Club \$13,277 Loan instalments, reserve hire and operational expenses. Fortnightly direct debit of \$1200 is in place. Meetings have been held with the club committee members to determine a payment programme which is acceptable to both parties.
- Fixed Assets have reduced by \$3,005,527 with the main area of reduction being in Property, Plant and Equipment asset category.
- 25. Provisions for annual and long service leave are currently stable at \$2.07 million with no significant difference from May 2013. The long term goal is to bring this liability down to a more manageable level.
- 26. Long term borrowings are at \$7.55 million with the inclusion of two loans:
 - Kalamunda Water Park at \$3 million made up of two loans of \$1.85 million and \$1.15 million.

STATUTORY AND LEGAL CONSIDERATIONS

27. The Local Government Act 1995 and the Local Government (Financial Management) Regulations 1996 require presentation of a monthly financial activity statement.

POLICY CONSIDERATIONS

28. Nil.

COMMUNITY ENGAGEMENT REQUIREMENTS

29. Nil.

FINANCIAL CONSIDERATION

30. Nil.

STRATEGIC COMMUNITY PLAN

Strategic Planning Alignment

- 31. Kalamunda Advancing: Strategic Community Plan to 2023
 - Strategy 6.8.4 Provide effective financial services to support the Shire's Operations and to meet sustainability planning, reporting and accountability requirements.

SUSTAINABILITY

Social Implications

32. Nil.

Economic Implications

33. Nil.

Environmental Implications

34. Nil.

RISK MANAGEMENT CONSIDERATONS

35. Nil.

OFFICER COMMENT

36. The Shire's draft financial accounts as at 30 June 2013 demonstrate the Shire has managed its budget and financial resources effectively. The Shire can expect a satisfactory year end result.

Voting Requirements: Simple Majority

RESOLVED OCM 102/2013

RECOMMENDATION

That Council:

- 1. Receives the monthly financial statements for the twelve months to 30 June 2013, which comprises:
 - Statement of Comprehensive Income by Program.
 - Statement of Comprehensive Income by Nature and Type.
 - Statement of Cash Flow.
 - Statement of Financial Position.
 - Statement of Financial Activity (Nature or Type).
 - Statement of Financial Activity (Statutory Reporting Program).
 - Net Current Funding Position, note to financial statement.
 - Statement of Changes in Equity.
 - Reserves Cash/Investment Backed note to financial statement.
 - Investment Schedule note to financial statement.

Moved: Cr Dylan O'Connor

Seconded: Cr Martyn Cresswell

Vote: CARRIED UNANIMOUSLY (8/0)

SHIRE OF KALAMUNDA STATEMENT OF COMPREHENSIVE INCOME BY PROGRAM FOR THE 12 MONTHS TO 30 JUNE 2013

	30/06/2013 Actual \$	30/06/2013 Budget \$	2012/13 Budget \$	30/06/2012 Actual \$
REVENUE				
Governance	13,851	16,266	16,266	10,157
General Purpose Funding	29,495,590	29,255,335	29,255,335	28,061,941
Law, Order, Public Safety	417,490	371,391	371,391	319,677
Health	118,340	102,217	102,217	97,487
Education and Welfare	3,573,412	3,612,536	3,612,536	3,623,557
Community Amenities	9,411,733	11,033,930	11,033,930	12,240,150
Recreation and Culture	1,833,248	2,269,877	2,269,877	2,595,768
Transport	2,506,618	1,393,049	1,393,049	4,623,766
Economic Services	593,656	635,668	635,668	610,601
Other Property and Services	459,157	340,867	340,867	2,888,025
	48,423,095	49,031,137	49,031,137	55,071,130
EXPENSES EXCLUDING FIN	ANCE COSTS			
Governance	(2,676,663)	(2,624,163)	(2,624,163)	(2,587,961)
General Purpose Funding	(719,720)	(709,911)	(709,911)	(747,875)
Law, Order, Public Safety	(1,557,435)	(1,560,530)	(1,560,530)	(1,438,451)
Health	(873,040)	(886,869)	(886,869)	(769,552)
Education and Welfare	(3,517,451)	(4,057,815)	(4,057,815)	(3,757,318)
Community Amenities	(11,194,307)	(10,672,589)	(10,672,589)	(11,164,605)
Recreation & Culture	(17,074,833)	(16,928,362)	(16,928,362)	(17,367,754)
Transport	(7,952,022)	(7,881,146)	(7,881,146)	(7,903,415)
Economic Services	(802,192)	(822,589)	(822,589)	(582,984)
Other Property and Services	(1,025,708)	(1,149,346)	(1,149,346)	(592,478)
	(47,393,371)	(47,293,320)	(47,293,320)	(46,912,394)
FINANCE COSTS				
Other Property and Services	(502,184)	(511,688)	(511,688)	(500,486)
	(502,184)	(511,688)	(511,688)	(500,486)
NET RESULT	527,539	1,226,128	1,226,128	7,658,251
Other Comprehensive				
Income Total Other Comprehensive	0	0	0	0
Income	0	0	0	0
TOTAL COMPREHENSIVE INCOME	527,539	1,226,128	1,226,128	7,658,251

SHIRE OF KALAMUNDA STATEMENT OF COMPREHENSIVE INCOME BY NATURE OR TYPE FOR THE 12 MONTHS TO 30 JUNE 2013

	30/06/2013 Actual \$	30/06/2013 Budget \$	2012/13 Budget \$	30/06/2012 Actual \$
REVENUE	•	·	·	·
Rates	26,312,511	25,943,920	25,943,920	24,006,309
Operating Grants and Subsidies	5,565,098	5,712,287	5,712,287	6,325,930
Contributions, Reimbursements and Donations	670,329	719,395	719,395	3,611,252
Fees and Charges	10,557,705	10,615,487	10,615,487	10,238,710
Interest Earnings	756,651	845,961	845,961	818,407
Other Revenue	75,494	61,500	61,500	41,877
	43,937,788	43,898,550	43,898,550	45,042,486
EXPENSES				
Employee Costs	(19,325,128)	(19,400,695)	(19,400,695)	(19,608,031)
Materials and Contracts	(15,176,367)	(14,899,670)	(14,899,670)	(14,780,585)
Utility Charges	(2,368,162)	(2,402,497)	(2,402,497)	(2,041,258)
Depreciation on Non-Current Assets	(9,463,237)	(9,484,714)	(9,484,714)	(9,314,073)
Interest Expenses	(502,184)	(511,688)	(511,688)	(500,486)
Insurance Expenses	(585,646)	(596,479)	(596,479)	(488,355)
Other Expenditure	(387,117)	(460,860)	(460,860)	(668,057)
	(47,807,841)	(47,756,603)	(47,756,603)	(47,400,845)
	(3,870,053)	(3,858,053)	(3,858,053)	(2,358,359)
Non-Operating Grants, Subsidies and Contributions Increase/(Decrease) in Equity EMRC	2,827,219	1,872,310	1,872,310	5,981,718
Profit on Asset Disposals	1,658,088	3,260,277	3,260,277	4,046,926
Loss on Asset Disposal	(87,715)	(48,406)	(48,406)	(11,784)
NET RESULT	527,539	1,226,128	1,226,128	7,658,501
Other Comprehensive Income	0	0	0	0
Total Other Comprehensive Income	0	0	0	0
TOTAL COMPREHENSIVE INCOME	527,539	1,226,128	1,226,128	7,658,501

SHIRE OF KALAMUNDA STATEMENT OF CASH FLOWS For the 12 Months to 30 June 2013

	NOTE	30/06/2013 Actual	2012/13 Budget	30/06/2012 Actual
Cash Flows From Operating Activities		\$	\$	\$
Receipts				
Rates		26,579,338	25,713,030	23,967,967
Operating Grants and Subsidies		5,565,098	5,621,043	3,840,609
Contributions, Reimbursements and Donations		670,328	677,840	3,611,252
Fees and Charges		9,119,466	10,123,538	12,775,204
Interest Earnings		756,651	768,937	818,407
Goods and Services Tax Other Revenue		2,345,247 75,494	1,682,449 91,906	1,072,958 41,877
Other Nevertue		45,111,622	44,678,743	46,128,275
Payments		.0,, 022	,0. 0,0	.0, .20,2.
Employee Costs		(19,161,131)	(19,301,666)	(19,424,462)
Materials and Contracts		(16,112,265)	(13,704,645)	(14,825,441)
Utility Charges		(2,368,162)	(2,401,131)	(2,041,258)
Insurance Expenses Interest Expenses		(585,646) (491,882)	(596,479) (511,688)	(488,355) (458,401)
Goods and Services Tax		(875,557)	(1,508,891)	(3,100,375)
		` ' '	, , ,	
Other Expenditure		(387,117) (39,981,760)	(293,258) (38,317,758)	(668,307) (41,006,600)
Net Cash Provided By (Used In)		(39,961,760)	(30,317,730)	(41,000,000)
Operating Activities	(b)	5,129,862	6,360,985	5,121,675
Cash Flows from Investing Activities				
Work In Progress		(20,081)	0	0
Payments for Development of Land Held for Resale		(54,382)	(3,306,250)	(1,692,326)
Payments for Purchase of Property, Plant & Equipment		(2,461,062)	(3,042,524)	(6,310,787)
Payments for Construction of Infrastructure		(4,476,489)	(5,316,297)	(7,208,058)
Non-Operating Grants, Subsidies and				
Contributions used for the Development of Assets		2,827,219	1,872,310	5,082,718
Proceeds from Sale of Land		2,268,076	4,536,491	6,665,917
Proceeds from Sale of Plant & Equipment		287,719	285,391	105,329
Net Cash Provided By (Used In)				
Investing Activities		(1,629,000)	(4,970,879)	(3,357,207)
Cash Flows from Financing Activities Repayment of Debentures		(559,442)	(559,442)	(487,253)
Capital Contributions Repayments		0	(41,667)	0
Proceeds from Self Supporting Loans		59,537	59,537	55,901
Advance to Clubs		0	(19,680)	0
Overdraft Funding Utilised		0	0	0
Overdraft Funding Proceeds from New Debentures		0 0	10.690	3 000 000
Net Cash Provided By (Used In)			19,680	3,000,000
Financing Activities		(499,905)	(541,572)	2,568,648
Net Increase (Decrease) in Cash Held		3,000,957	848,534	4,333,116
Cash at Beginning of Year		7,209,398	7,209,398	2,876,281
Cash and Cash Equivalents at the End of the Year	(a)	10,210,355	8,057,932	7,209,398
·				
Cash and Cash Equivalents	3	10,210,355		
Bank Overdraft	3	0		
		10,210,355		

SHIRE OF KALAMUNDA STATEMENT OF FINANCIAL POSITION AS AT 30 JUNE 2013

	NOTE	Actual YTD 30/06/2013	Actual 30/06/2012
		\$	\$
CURRENT ASSETS		•	•
Cash and Cash Equivalents		10,210,355	8,179,373
Trade and Other Receivables		2,497,432	2,753,854
Inventories		156,335	201,275
Land Held for Resale		135,042	625,695
Trust		0	0
TOTAL CURRENT ASSETS		12,999,164	11,760,197
NON-CURRENT ASSETS			
Other Receivables		966,663	1,026,201
Land Held for Resale		284,660	284,660
Shares in Other Equities		13,420,932	13,420,932
Property, Plant and Equipment		159,804,126	162,280,977
Infrastructure		155,874,282	156,343,420
TOTAL NON-CURRENT ASSETS		330,350,663	333,356,190
TOTAL ASSETS		343,349,827	345,116,387
CURRENT LIABILITIES			
Bank Overdraft		0	969,975
Trade and Other Payables		5,189,233	6,088,978
Borrowings		559,442	559,442
Provisions		2,070,789	1,935,725
TOTAL CURRENT LIABILITIES		7,819,464	9,554,120
NON-CURRENT LIABILITIES			
Long Term Borrowings		7,550,609	8,110,051
Provisions		385,274	385,274
TOTAL NON-CURRENT LIABILITIES		7,935,883	8,495,325
TOTAL LIABILITIES		15,755,347	18,049,445
NET ASSETS		327,594,481	327,066,942
EQUITY			
Retained Surplus		195,768,024	194,723,847
Reserves - Cash/Investment Backed		2,160,828	2,677,466
Reserves - Asset Revaluation		129,665,629	129,665,629
TOTAL EQUITY		327,594,481	327,066,942

SHIRE OF KALAMUNDA STATEMENT OF FINANCIAL ACTIVITY (NATURE OR TYPE) FOR THE 12 MONTHS TO 30 JUNE 2013

	Actual Budget YTD		Budget	Variance	Variance
	30/06/2013	2012/13	2012/13		
	\$	\$	\$	\$	%
OPERATING REVENUES					
Operating Grants and Subsidies	5,565,098	5,712,287	5,712,287	(147,189)	(2.58%)
Contributions, Reimbursements and Donations	670,329	719,395	719,395	(49,066)	(6.82%)
Profit on Asset Disposals	1,658,088	3,260,277	3,260,277	(1,602,189)	(49.14%)
Fees and Charges	10,557,705	10,615,487	10,615,487	(57,781)	(0.54%)
Interest Earnings	756,651	845,961	845,961	(89,310)	(10.56%)
Other Revenue	75,494	61,500	61,500	13,994	22.76%
Total (Excluding Rates)	19,283,365	21,214,907	21,214,907	(1,931,541)	(9.10%)
OPERATING EXPENSES					_
Employee Costs	(19,325,128)	(19,400,695)	(19,400,695)	75,567	(0.39%)
Materials and Contracts	(15,176,367)	(14,899,670)	(14,899,670)	(276,697)	1.86%
Utility Charges	(2,368,161)	(2,402,497)	(2,402,497)	34,336	(1.43%)
Depreciation on Non-Current Assets	(9,463,237)	(9,484,714)	(9,484,714)	21,477	(0.23%)
Interest Expenses	(502,184)	(511,688)	(511,688)	9,504	(1.86%)
Insurance Expenses	(585,646)	(596,479)	(596,479)	10,833	(1.82%)
Loss on Asset Disposal	(87,715)	(48,406)	(48,406)	(39,309)	81.21%
Other Expenditure	(387,117)	(460,860)	(460,860)	73,743	(16.00%)
Total	(47,895,555)	(47,805,009)	(47,805,009)	(90,546)	0.19%
Funding Balance Adjustment Non-Cash Expenditure and Revenue					
(Profit)/Loss on Asset Disposals	(1,658,088)	(3,260,277)	(3,260,277)	1,602,189	(49.14%)
(Profit)/Loss on Asset Disposals	87,715	48,406	48,406	39,309	81.21%
Depreciation and Amortisation on Assets	9,463,237	9,484,714	9,484,714	(21,477)	(0.23%)
Movement in Employee Benefit Provisions	135,064	0	0	135,064	<u>_</u> .
Total	8,027,928	6,272,843	6,272,843	1,755,085	27.98%
Net Operating Result Excluding Rates	(20,584,262)	(20,317,259)	(20,317,259)	(267,003)	1.31%

STATEMENT OF FINANCIAL ACTIVITY (NATURE OR TYPE) FOR THE 12 MONTHS TO 30 JUNE 2013

CAP	ΙΔΤΙ	RF\	/FNI	JFS

Closing Funding Surplus (Deficit)	5,474,607	1,719,220	1,719,220	3,755,387	218.44%
Opening Funding Surplus (Deficit)	2,308,520	2,308,520	2,308,520	0	0.00%
Rate Revenue	26,312,511	25,943,920	25,943,920	368,591	1.42%
		(18,151,021)	(18,151,021)		_
Total	(11,141,966)	(19 151 021)	(19 151 021)	6,967,388	(38.39%)
Transfers to Reserves (Restricted Assets)	(2,620,615)	(5,034,854)	(5,034,854)	2,414,239	(47.95%)
Advances to Clubs	0	(19,680)	(19,680)	19,680	(100.00%)
Overdraft Funds (Repayment)	(969,975.0)	(971,739)	(971,739)	1,764	(0.18%)
Repayment of Debentures	(559,442.2)	(559,442)	(559,442)	(0)	0.00%
Capital Contributions and Grants Owing	0	(41,667)	(41,667)	0	0.00%
Purchase Furniture and Equipment	(212,785.6)	(353,860)	(353,860)	141,074	(39.87%)
Purchase Plant and Equipment	(772,208.6)	(838,685)	(838,685)	66,476	(7.93%)
Footpaths Purchase Infrastructure Assets - Special Works	(534,384.9)	(558,471)	(558,471)	24,086	(4.31%)
Purchase Infrastructure Assets -	(346,807.4)	(313,542)	(313,542)	(33,265)	10.61%
Purchase Infrastructure Assets - Parks and Ovals	(436,926.2)	(854,531)	(854,531)	417,605	(48.87%)
Purchase Infrastructure Assets - Drainage	(462,568.3)	(483,165)	(483,165)	20,597	(4.26%)
Purchase Infrastructure Assets - Roads	(2,695,802.3)	(2,963,762)	(2,963,762)	267,960	(9.04%)
Purchase Land and Buildings	(1,305,260.6)	(1,851,373)	(1,851,373)	546,112	(29.50%)
Purchase Land Held for Resale	(225,190.2)	(3,306,250)	(3,306,250)	3,081,060	(93.19%)
CAPITAL EXPENDITURE		, 555, 551	, 555, 551	(3,355,256)	
(Restricted Assets) Total	8,579,805	11,935,061	11,935,061	(0.0==	(28.11%)
Transfers from Reserves	3,137,254	5,661,652	5,661,652	(2,524,398)	(44.59%)
Income Overdraft Funds Utilised	59,537 0	59,537 0	59,537 0	0	0.00%
Self-Supporting Loan Principal				(19,000)	
Proceeds from Disposal of Assets Proceeds from New Debentures	287,719 0	285,391 19,680	285,391 19,680	2,328 (19,680)	0.82% (100.00%)
Proceeds from Disposal of Land	2,268,076	4,036,491	4,036,491	(1,768,415)	(43.81%)
and Contributions	2,827,219	1,872,310	1,872,310	954,909	51.00%
Non-Operating Grants, Subsidies	0.007.040	4 070 040	4 070 040	054000	54 000 <i>/</i>

SHIRE OF KALAMUNDA STATEMENT OF FINANCIAL ACTIVITY (STATUTORY REPORTING PROGRAM) FOR THE 12 MONTHS TO 30 JUNE 2013

	Actual 30/06/2013	Budget YTD 2012-13	Budget 2012-13	Variance	Variance
	\$	\$	\$	\$	%
REVENUE					
Governance	13,851	16,266	16,266	(2,415)	(14.85%)
General Purpose Funding	3,183,079	3,311,415	3,311,415	(128,336)	(3.88%)
Law, Order, Public Safety	417,490	371,391	371,391	46,099	12.41%
Health	118,340	102,217	102,217	16,123	15.77%
Education and Welfare	3,573,412	3,612,536	3,612,536	(39,124)	(1.08%)
Community Amenities	9,411,733	11,033,930	11,033,930	(1,622,197)	(14.70%)
Recreation and Culture	1,833,248	2,269,877	2,269,877	(436,630)	(19.24%)
Transport	2,506,618	1,393,049	1,393,049	1,113,569	79.94%
Economic Services	593,656	635,668	635,668	(42,011)	(6.61%)
Other Property and Services	459,157	340,867	340,867	118,290	34.70%
Total (Excluding Rates)	22,110,585	23,087,217	23,087,217	(976,632)	(4.23%)
EXPENSES					_
Governance	(2,676,663)	(2,624,163)	(2,624,163)	(52,500)	2.00%
General Purpose Funding	(719,720)	(709,911)	(709,911)	(9,810)	1.38%
Law, Order, Public Safety	(1,557,435)	(1,560,530)	(1,560,530)	3,095	(0.20%)
Health	(873,040)	(886,869)	(886,869)	13,829	(1.56%)
Education and Welfare	(3,517,451)	(4,057,815)	(4,057,815)	540,364	(13.32%)
Community Amenities	(11,194,307)	(10,672,589)	(10,672,589)	(521,718)	4.89%
Recreation & Culture	(17,074,833)	(16,928,362)	(16,928,362)	(146,471)	0.87%
Transport	(7,952,023)	(7,881,146)	(7,881,146)	(70,876)	0.90%
Economic Services	(802,192)	(822,589)	(822,589)	20,397	(2.48%)
Other Property and Services	(1,527,892)	(1,661,034)	(1,661,034)	133,142	(8.02%)
Total	(47,895,556)	(47,805,009)	(47,805,009)	(90,547)	0.19%
Funding Balance Adju	stment				
Non-Cash Expenditure	and Revenue				
(Profit)/Loss on Asset Disposals	(1,658,088)	(3,260,277)	(3,260,277)	1,602,189	(49.14%)
(Profit)/Loss on Asset Disposals	87,715	48,406	48,406	39,309	81.21%
Depreciation and Amortisation on Assets Movement in	9,463,237	9,484,714	9,484,714	(21,477)	(0.23%)
Employee Benefit Provisions	135,064	0	0	135,064	
	8,027,928	6,272,843	6,272,843	1,755,085	=
Net Operating Result Excluding Rates	(17,757,043)	(18,444,949)	(18,444,949)	687,905	(3.73%)

SHIRE OF KALAMUNDA STATEMENT OF FINANCIAL ACTIVITY (STATUTORY REPORTING PROGRAM) FOR THE 12 MONTHS TO 30 JUNE 2013

CAPITAL REVENUES					
Proceeds from Disposal of Assets	287,719	285,391	285,391	2,328	0.82%
Proceeds from Disposal of Land	2,268,076	4,036,491	4,036,491	(1,768,415)	(43.81%)
Proceeds from New Debentures	0	19,680	19,680	(19,680)	(100.00%)
Self-Supporting Loan Principal Income	59,537	59,537	59,537	0	0.00%
Overdraft Funds Utilised Transfers from	0	0	0	0	
Reserves (Restricted Assets)	3,137,254	5,661,652	5,661,652	(2,524,398)	(44.59%)
Total	5,752,586	10,062,751	10,062,751	(4,310,165)	
CAPITAL EXPENSES					
Purchase Land Held for Resale	(225,190)	(3,306,250)	(3,306,250)	3,081,060	(93.19%)
Purchase Land and Buildings	(1,305,261)	(1,851,373)	(1,851,373)	546,112	(29.50%)
Purchase Infrastructure Assets - Roads	(2,695,802)	(2,963,762)	(2,963,762)	267,960	(9.04%)
Purchase Infrastructure Assets - Drainage Purchase	(462,568)	(483,165)	(483,165)	20,597	(4.26%)
Infrastructure Assets - Parks and Ovals	(436,926)	(854,531)	(854,531)	417,605	(48.87%)
Purchase Infrastructure Assets - Footpaths	(346,807)	(313,542)	(313,542)	(33,265)	10.61%
Purchase Infrastructure Assets - Special Works	(534,385)	(558,471)	(558,471)	24,086	(4.31%)
Purchase Plant and Equipment	(772,209)	(838,685)	(838,685)	66,476	(7.93%)
Purchase Furniture and Equipment	(212,786)	(353,860)	(353,860)	141,074	(39.87%)
Capital Contributions and Grants Owing	0	(41,667)	(41,667)	41,667	(100.00%)
Repayment of Debentures	(559,442)	(559,442)	(559,442)	(0)	0.00%
Overdraft Funds (Repayment)	(969,975)	(971,739)	(971,739)	1,764	(0.18%)
Advances to Clubs	0	(19,680)	(19,680)	19,680	(100.00%)
Transfers to Reserves (Restricted Assets)	(2,620,615)	(5,034,854)	(5,034,854)	2,414,239	(47.95%)
Total	(11,141,966)	(18,151,021)	(18,151,021)	7,009,055	<u> </u>
Rate Revenue	26,312,511	25,943,920	25,943,920	368,591	1.42%
Opening Funding Surplus (Deficit)	2,308,520	2,308,520	2,308,520	0	0.00%
Closing Funding Surplus (Deficit)	5,474,607	1,719,220	1,719,220	3,755,386	218.44%

SHIRE OF KALAMUNDA NOTES TO AND FORMING PART OF THE FINANCIAL REPORT For the 12 Months to 30 June 2013

NET CURRENT FUNDING POSITION

Positive=Surplus (Negative=Deficit) 2012/13

	30/06/2013 \$	Last Period \$
Current Assets		
Cash Unrestricted	8,049,527	6,571,832
Cash at Bank - Reserves (Restricted)	2,160,828	4,889,987
Receivables - Rates and Rubbish	458,676	708,505
Receivables -Other	1,979,219	1,912,981
Inventories	176,416	182,906
(* exclude loan receivable)	12,824,666	14,266,212
Less: Current Liabilities		
Overdraft	0	0
Payables	(5,189,232)	(4,939,724)
Provisions	(2,070,789)	(2,031,740)
(* exclude loan payable)	(7,260,021)	(6,971,467)
Net Current Asset Position	5,564,646	7,294,745
Add:		
Provision for Long Service Leave	616,576	608,863
Provision for Annual Leave	1,454,212	1,422,877
Interest Bearing Liabilities accrued	0	0
Less:		
Restricted Cash (Reserves)	(2,160,828)	(4,889,987)
Net Current Funding Position	5,474,607	4,436,498

SHIRE OF KALAMUNDA STATEMENT OF CHANGES IN EQUITY AS AT 30 JUNE 2013

			RESERVES		
			CASH/	ASSET	
		RETAINED	INVESTMENT	REVALUATION	TOTAL
	NOTE	SURPLUS	BACKED	RESERVE	EQUITY
		\$	\$	\$	\$
		Ψ	Ψ	Ψ	Ψ
Balance as at 1 July 2011		187,014,762	2,728,298	129,875,629	319,618,689
Net Result		7,658,253	0	0	7,658,253
Total Other Comprehensive Income		0	0	(210,000)	(210,000)
Transfer from/(to) Reserves		50,832	(50,832)	0	0
Transfer to Trust		0	0	0	0
Balance as at 30 June 2012		194,723,847	2,677,466	129,665,629	327,066,942
Net Result		527,539	0	0	527,539
Transfer from/(to) Reserves		516,638	(516,638)	0	0
Balance as at 30 June 2013		195,768,024	2,160,828	129,665,629	327,594,481

AS AT	30 JUNE 2013			
	Actual 30/06/2013 \$	Budget 30/06/2013 \$	Original Budget 30/06/2012 \$	
RESERVES - CASH/INVESTMENT BACKET)			
a) Land and Property				
Opening Balance	1,653,467	1,653,467	1,653,745	
Interest Earned	92,213	65,000	47,559	
Amount Set Aside / Transfer to Reserve	1,810,107	4,237,770	4,979,115	
Amount Used / Transfer from Reserve	(2,838,094)	(5,220,739)	(1,648,439)	
	717,693	735,498	5,031,980	
b) Waste Management	454.542	454 542	454 540	
Opening Balance	151,513 5,067	151,513	151,540	
Interest Earned	5,067	2,836 0	4,358	
Amount Set Aside / Transfer to Reserve Amount Used / Transfer from Reserve	0	0	0	
Amount oscur Transfer from Neserve	156,580	154,349	155,898	
-	130,300	13 1,3 13		
c) EDP - IT Equipment				
Opening Balance	11,977	11,977	11,979	
Interest Earned	3,297	226	344	
Amount Set Aside / Transfer to Reserve	268,463	268,463	268,463	
Amount Used / Transfer from Reserve	(113,825)	(158,000)	0	
<u>-</u>	169,912	122,666	280,786	
d) Local Government Elections				
Opening Balance	28,725	28,725	28,737	
Interest Earned	815	538	826	
Amount Set Aside / Transfer to Reserve	0	0	0	
Amount Used / Transfer from Reserve	(29,540)	(29,263)	0	
-	0	0	29,563	
a) Lang Camina Lang				
e) Long Service Leave Opening Balance	70,744	70,744	70,750	
Interest Earned	2,364	1,322	2,035	
Amount Set Aside / Transfer to Reserve	0	0	2,039	
Amount Used / Transfer from Reserve	0	0	0	
,	73,108	72,066	72,785	
-	· · · · · · · · · · · · · · · · · · ·			

	Actual 30/06/2013	Budget 30/06/2013	Original Budget 30/06/2012
	\$	\$	\$
f) Plant and Equipment			
Opening Balance	27,432	27,432	27,436
Interest Earned	918	514	789
Amount Set Aside / Transfer to Reserve	0	0	0
Amount Used / Transfer from Reserve	0	0	0
-	28,350	27,946	28,225
g) Stirk Park Reserve			
Opening Balance	23,926	23,926	23,951
Interest Earned	797	447	689
Amount Set Aside / Transfer to Reserve	0	0	0
Amount Used / Transfer from Reserve	0	0	0
-	24,723	24,373	24,640
h) HACC			
Opening Balance	129,951	129,951	129,956
Interest Earned	9,298	2,432	3,737
Amount Set Aside / Transfer to Reserve	362,657	362,657	0
Amount Used / Transfer from Reserve	(58,514)	(58,514)	0
-	443,392	436,526	133,693
i) Forrestfield Industrial Area			
Opening Balance	157,853	157,853	157,874
Interest Earned	4,880	2,952	4,540
Amount Set Aside / Transfer to Reserve	0	0	0
Amount Used / Transfer from Reserve	(1,945)	(83,000)	(107,000)
-	160,788	77,805	55,414
j) Insurance Contingency			
Opening Balance	159,382	159,382	159,409
Interest Earned	5,325	2,980	4,584
Amount Set Aside / Transfer to Reserve	0	0	0
Amount Used / Transfer from Reserve	0	0	0
_	164,707	162,362	163,993

	Actual 30/06/2013	Budget 30/06/2013	Original Budget 30/06/2012
Is also Dions	\$	\$	\$
k) Light Plant	22.261	22.264	22 202
Opening Balance	32,361	32,361	32,383
Interest Earned	1,082	606	931
Amount Set Aside / Transfer to Reserve	0	0	0
Amount Used / Transfer from Reserve	0	22.067	0
	33,443	32,967	33,314
I) Revaluation			
Opening Balance	132,001	132,001	132,006
Interest Earned	4,415	2,471	3,796
Amount Set Aside / Transfer to Reserve	0	0	0
Amount Used / Transfer from Reserve	0	0	0
	136,416	134,472	135,802
m) Nominated Employee Leave Provisions			
Opening Balance	23,550	23,551	23,554
Interest Earned	790	440	677
Amount Set Aside / Transfer to Reserve	0	0	0
Amount Used / Transfer from Reserve	0	0	0
	24,340	23,991	24,231
n) Unexpended Capital Works a Grants	and Specific Purpose		
Opening Balance	0	0	0
Amount Set Aside / Transfer to Reserve	0	0	0
Amount Used / Transfer from Reserve	0	0	0
	0	0	0
o) Environmental Reserve			
Opening Balance	74,583	74,583	74,146
Interest Earned	1,716	1,393	2,132
Amount Set Aside / Transfer to Reserve	46,413	81,807	100,532
Amount Used / Transfer from Reserve	(95,336)	(112,136)	(76,045)
·	27,376	45,647	100,765
TOTAL CASH BACKED RESERVES	2,160,828	2,050,668	6,271,089

	Actual 30/06/2013 \$	Budget 30/06/2013 \$	Original Budget 30/06/2012 \$
SUMMARY	2012-13	2012-13	2011-12 Orig.
	Actual YTD \$	Budget \$	Budget \$
Opening Balance	2,677,466	2,677,466	2,677,466
Transfer from Accumulated Surplus - Interest	132,976	84,157	76,997
Transfer from Accumulated Surplus	2,487,640	4,950,697	5,348,110
Transfer to Accumulated Surplus	(3,137,254)	(5,661,652)	(1,831,484)
Closing Balance	2,160,828	2,050,668	6,271,089

Shire of Kalamunda Investment Schedule as at 30 June 2013

Invest #	<u>Bank</u>					<u>Fund</u>	<u>Amount</u>
	MUNICIPAL FUNDS						
Cash at Bank							
SOK - MOW	ANZ-Meals or	n Wheels				Municipal	\$5,682.19
SOK - KHACC SOK SOK SOK SOK SOK SOK	C Bank West-Home and Community Care Commonwealth Chequing Account Commonwealth Savings Account Commonwealth CIP Commonwealth Savings Account (Health) Commonwealth Savings Account (Trybooking)					Municipal Municipal Municipal Municipal Municipal Municipal Municipal	\$8,954.38 \$678,332.33 \$3,009,898.70 \$0.00 \$0.00 \$1,615.61 \$432.07
			Interest	\Moiabtod			\$3,704,915.28
<u>Cash Investments</u> 9075 9081 9083	ING NAB NAB	Term 90 90 90	Interest Rate % 4.29% 4.27% 4.27%	Weighted Int Rate 0.3768% 0.6121% 0.3061%	Maturity 6/9/13 23/7/13 23/8/13	Fund Municipal Municipal Municipal	Amount \$1,258,189.14 \$2,053,382.40 \$1,026,691.21 \$4,338,262.75
Cash Backed Res							00.400.007.77
SOK	Commonweal	th Bank Savii	ngs Accoun	t		Reserve	\$2,160,827.77
			=				\$2,160,827.77
Total Municipal/R	eserve Funds		=				\$10,204,005.80
Trust Funds SOK Shire of Kalamunda-BCITF,BRB,Unclaimed Monies SOK Shire of Kalamunda-Environmental Friends Group					Trust Trust	\$84,647.01 \$4,032.95	
Cell 9 Scheme Co.							
CELL9 TD2 CELL9 TD5 CELL9 TD6 CELL9 TD7 CELL9 TD8 CELL9 TD9 CELL9 TD10 CELL9 TD11	NAB Westpac Bendigo Bendigo ANZ ING Westpac Bendigo Cell 9 Cheque		4.07% 4.15% 4.35% 4.35% 4.00% 4.17% 4.15% 4.35%	0.3269% 0.3330% 0.3419% 0.3419% 0.3028% 0.3156% 0.3036% 0.3037%	28/9/13 10/9/13 31/7/13 31/7/13 28/7/13 9/9/13 10/9/13 29/7/13	Trust Trust Trust Trust Trust Trust Trust Trust Trust	\$1,150,427.75 \$1,149,450.74 \$1,125,983.35 \$1,125,983.35 \$1,084,192.00 \$1,084,136.22 \$1,047,762.42 \$1,000,000.00 \$4,294.80 \$217,441.45 \$8,989,672.08
Public Open Space						-	+
POS	NAB	120	4.30%	0.3657%	13/8/13	Trust	\$1,218,100.84
POS	Commonwe Cash at Ban		_			Trust _	\$982,396.18 \$2,200,497.02
Total Trust Funds	5						\$11,194,202.05
SUMMARY OF FU Municipal/Reserve Trust Funds Total Funds	JNDS		=			<u> </u>	\$10,204,005.80 \$11,194,202.05 \$21,398,207.85

Declaration of financial / conflict of interests to be recorded prior to dealing with each item.

10.3.3 Home and Community Care – Amendment to 2013/14 Fees and Charges

Previous Items SCM 78/2013

Responsible Officer Director Corporate & Community Services

Service Area Community Care

File Reference N/A
Applicant N/A
Owner N/A

PURPOSE

1. To approve an amendment to the 2013/14 Schedule of Fees and Charges with respect to Home and Community Care ("HACC") Services.

BACKGROUND

2. Since the adoption of the HACC Fees and Charges for 2013/14, the Department of Health and Aging ("DHA") have advised the Shire of adjustments that are required to the fees for a number of the Support Services provided through HACC.

DETAILS

3. The following table details the Fees and Charges as adopted for 2013/14 which are impacted by the advice from DHA:

Description	Basis of Charge	Net Cost \$	GST \$	Proposed Cost inc GST \$
Domestic Assistance	Hour	8.00	N/A	8.00
Respite Care	Hour	8.00	N/A	8.00
Personal Care	Hour	8.00	N/A	8.00
Social Support	Hour	8.00	N/A	8.00
Home Maintenance	Hour	8.00	N/A	8.00
Other Food Services (Meal preparation at home)	Hour	8.00	N/A	8.00
Community Aged Care Package	Per Month	The Kalamunda HACC hourly rate of \$8.00 is for clients on a level 1 income. A fee of \$10.00 per hour applies for clients on a level 2 income. Please refer to Kalamunda HACC administration for clarification regarding income levels.	N/A	The Kalamunda HACC hourly rate of \$8.00 is for clients on a level 1 income. A fee of \$10.00 per hour applies for clients on a level 2 income. Please refer to Kalamunda HACC administration for clarification regarding income levels.

4. The following table details the Fees and Charges for 2013/14 as they should be:

Description	Basis of Charge	Net Cost \$	GST \$	Proposed Cost inc GST \$
Support Services - Level 1 Income				
Domestic Assistance	Hour	8.00	N/A	8.00
Respite Care	Hour	8.00	N/A	8.00
Personal Care	Hour	8.00	N/A	8.00
Social Support	Hour	8.00	N/A	8.00
Home Maintenance	Hour	8.00	N/A	8.00
Other Food Services (Meal preparation at home)	Hour	8.00	N/A	8.00
Support Services Level 2 Income				
Domestic Assistance	Hour	Unit Cost by Negotiation	N/A	
Respite Care	Hour	Unit Cost by Negotiation	N/A	
Personal Care	Hour	Unit Cost by Negotiation	N/A	
Social Support	Hour	Unit Cost by Negotiation	N/A	
Home Maintenance	Hour	Unit Cost by Negotiation	N/A	
Other Food Services (Meal preparation at home)	Hour	Unit Cost by Negotiation	N/A	
Community Aged Care Package	Per Month	The Kalamunda CAP fee for clients receiving full age pension is 17.5% of basic rate of single pension.	N/A	

STATUTORY AND LEGAL CONSIDERATIONS

5. Fees and Charges adopted by local governments are required to comply with those set by the DHA.

POLICY CONSIDERATIONS

6. Nil.

COMMUNITY ENGAGEMENT REQUIREMENTS

7. Community comment is not required for this issue.

FINANCIAL CONSIDERATION

8. There will be some minor changes to the predicted income for HACC Services.

STRATEGIC COMMUNITY PLAN

Strategic Planning Alignment

9. Kalamunda Advancing: Strategic Community Plan to 2023

OBJECTIVE 1.1 To be a community that cares for its aged and frail and those less fortunate.

Strategy 1.1.1 Continue to deliver, expand and improve aged care services through effective business planning and management.

Strategy 1.1.2 Continue to deliver relevant and effective programs to our elderly so they can feel socially connected and supported from within the community.

Strategy 1.1.3 Plan for and provide ongoing support for people with disabilities to feel included within the community.

Strategy 1.1.4 Monitor trends and reform in aged care including funding opportunities.

SUSTAINABILITY

Social Implications

10. Nil.

Economic Implications

11. Nil.

Environmental Implications

12 Nil

RISK MANAGEMENT CONSIDERATONS

Proposed amendments ensure compliance with HACC and Community Aged Care Package ("CACP") fee schedules.

OFFICER COMMENT

14. To ensure compliance with HACC and CACP fee schedules it is recommended that the above amendments be made to the 2013/2014 Schedule of Fees and Charges.

Voting Requirements:- Simple Majority

RESOLVED OCM 103/2013

RECOMMENDATION

That Council:

1. Adopts the following amended Fees and Charges for HACC Services for 2013/14, effective immediately:

Description	Basis of Charge	Net Cost \$	GST \$	Proposed Cost inc GST \$
Support Services - Level 1				
<u>Income</u>				
Domestic Assistance	Hour	8.00	N/A	8.00
Respite Care	Hour	8.00	N/A	8.00
Personal Care	Hour	8.00	N/A	8.00
Social Support	Hour	8.00	N/A	8.00
Home Maintenance	Hour	8.00	N/A	8.00
Other Food Services (Meal preparation at home)	Hour	8.00	N/A	8.00
Support Services Level 2				
<u>Income</u>				
Domestic Assistance	Hour	Unit Cost by Negotiation	N/A	
Respite Care	Hour	Unit Cost by Negotiation	N/A	
Personal Care	Hour	Unit Cost by Negotiation	N/A	
Social Support	Hour	Unit Cost by Negotiation	N/A	
Home Maintenance	Hour	Unit Cost by Negotiation	N/A	
Other Food Services (Meal preparation at home)	Hour	Unit Cost by Negotiation	N/A	
Community Aged Care Package	Per Month	The Kalamunda CAP fee for clients receiving full age pension is 17.5% of basic rate of	N/A	
		single pension.		

A Councillor was approached by a resident and asked if there had been any changes to the services provided as they believe the time spend with residents is shorter than originally provided.

The Chief Executive Officer mentioned that as far as she was aware that there were no significant changes made, only improvements and the services are currently under review.

Both the Chair and the Chief Executive Officer requested that all future requests from residents be submitted in writing in order to be formally investigated.

Moved: Cr Dylan O'Connor

Seconded: Cr Noreen Townsend

Vote: CARRIED UNANIMOUSLY (8/0)

Declaration of financial / conflict of interests to be recorded prior to dealing with each item.

10.3.4 WALGA Annual Local Government Week Convention – 7 to 9 August 2013

Previous Items N/A

Responsible Officer Chief Executive Officer Service Area Office of the CEO OR-IGR-005

Applicant N/A Owner N/A

Attachment 1 Local Government Week Convention 2013 Conference

Program and Professional Development Courses

PURPOSE

1. To advise Council of the details of the Western Australian Local Government Association's ("WALGA") Annual Local Government Week Convention ("LGWC") and seek nominations for attendance.

BACKGROUND

- 2. The LGWC scheduled for the first week of August 2013, is WALGA's premier annual event for councillors across Western Australia. It has been conducted for many years and provides an opportunity for councillors to attend a number of interesting conference sessions and professional development courses. There are also a number of networking opportunities.
- 3. The WALGA Annual General Meeting is also held as part of the convention.

DETAILS

- 4. The LGWC is being held from Wednesday 7 August to Friday 9 August 2013 at the Perth Convention and Exhibition Centre. Delegates can register for the whole conference or individual days as well as specific social activities.
- 5. Some of the key conference sessions and speakers include:
 - Between a Rock and a Hard Place Aron Alston
 - The Evolving Global Economy and Our Place in it John Doggett
 - The New Culture Tyler Hamilton
 - The Power of Vision Mike Munro
- 6. There are also a range of professional development courses being provided pre and post the main convention days. Details of both of these opportunities are detailed in (Attachment 1).

STATUTORY AND LEGAL CONSIDERATIONS

7. Nil.

POLICY CONSIDERATIONS

8. Nil.

COMMUNITY ENGAGEMENT REQUIREMENTS

9. Community engagement is not required for this matter.

FINANCIAL CONSIDERATION

10. Funds for councillor attendance at the LGWC are available in the 2013/14 Budget.

STRATEGIC COMMUNITY PLAN

Strategic Planning Alignment

11. Kalamunda Advancing: Strategic Community Plan to 2023

OBJECTIVE 6.1 To ensure a highly effective and strategic thinking Council sets direction and works for the greater good of the community at all times.

- Strategy 6.1.2 Develop and implement a governance framework to ensure the elected body has a very clear understanding of its role and responsibilities.
- Strategy 6.7.3 Implement best practice initiatives and plans through benchmarking, networking and scans of the external environment.

SUSTAINABILITY

Social Implications

12. Nil.

Economic Implications

13. Nil.

Environmental Implications

14. Nil.

RISK MANAGEMENT CONSIDERATONS

15. Nil.

OFFICER COMMENT

- 16. The LGWC is a significant annual local government event providing the opportunity for councillors to attend conference sessions on current topics with renowned presenters. There are also opportunities to meet councillors from across Western Australia and participate in networking.
- 17. An expanded professional development program for councillors is also offered in conjunction with the 2013 Convention.

A Councillor requested clarification on the cost for the convention to Council and what topics that are covered will be of value to the residents of the Shire.

The Chief Executive Officer confirmed that there are costs for attending; if all three days are attended, then we pay a full delegate fee, otherwise there will be a smaller cost for attending individual days. The first day of the event will be free as this will be the AGM, there will also be additional costs for the social events.

The Chief Executive Officer also provided a brief rundown on the speakers and events that will be held over the course of the 3 days.

The Shire President indicated that she would be attending the AGM at no cost to Council and would like the Councillors that attend to report back on what information they learnt during the day.

Voting Requirements: Simple Majority

RESOLVED OCM 104/2013

RECOMMENDATION

That Council:

1. Approves the attendance at the 2013 Local Government Week Convention of:

Cr Noreen Townsend (Thursday 8 August 2013) Cr Bob Emery (Thursday 8 August 2013)

2. Approves the attendance of any councillor at any nominated professional

development course conducted in association with the 2013 Local

Government Week Convention.

Moved: Cr Frank Lindsey

Seconded: Cr Allan Morton

Vote: For Against

Cr Frank Lindsey Cr John Giardina
Cr Allan Morton Cr Martyn Cresswell CARRIED (6/2)

Cr Bob Emery Cr Sue Bilich

Cr Noreen Townsend

Attachment 1



WEDNESDA	77 AUGUST
10.00am	Delegate Service Desk open for Convention Registration (PCEC Level 2)
12,00pm - 1,00pm	Luncheon for 2013 WALGA Honours Recipients
1.30pm - 5.00pm	WALGA Annual General Meeting Parliamentarian addresses invited from
	Hon, Colin Barnett MLA, Premier of Western Australia.
	Hon. Mark McGowan MLA, Leader of the Opposition.

5.00pm - 6.30pm Convention Opening Welcome Reception in Trade Pavilion

THURSDAY 8 AUGUST

7.00am Delegate Service Desk open for Registration (PCEC Level 2)
 7.00am - 8.30am ALGWA (WA) AGM and Breakfast. Register online via Delegate Registration.

Other enquiries to Mayor Heather Handerson - City of Subiaco M 0457 733 469 or hhenderson@subiaco.wa.gov.au

OH

Deputy Lord Mayor Janet Devidson OAM JP - City of Perth M 0417 974 936 or janetdavidsonjp@hotmail.com

7.00am – 8.30am 2013 ICLEI Oceania Recognition and Waterwise Councils Awards Breakfast (enquiries to the ICLEI Events Team (08) 9364 0643 or greg.hales@iclei.org)

SESSION 1 FUTURE FOCUS OPENING SESSION

9.00am

BETWEEN A ROCK AND A HARD PLACE



Aron Raiston

In 2003, Aron Ralston's extraordinary human drama grabbed headlines around the world. An experienced climber and avid outdoorsman, Aron was descending a remote Utah canyon alone when an 800-pound boulder broke loose, crushing his right hand and prinring him against the canyon wall. After nearly five days — without water and with no hope of escape — Aron made a life-or-death decision. He chose life by severing his arm below the eibow, rappelling a 65-foot cliff out of the canyon, and trekking seven miles to find his would-be rescuers.

Be taken on a riveting journey in which courage, perseverance, and the human spirit will defy the inevitable outcome. An ordinary man pushed to the limits, Aron demonstrates the human capacity for the extraordinary.

Aron Ralston appears by arrangement with Saxton Speakers Bureau

10.15am - 11.00am Refreshments

FUTURE FOCUS

SESSION 2	THE EVOLVING GLOBAL ECONOMY AND OUR PLACE IN IT
11.00am	In the days of Empire, it was England. Then WWII thrust our focus on to America as we all got on the consumer driven consumption bend-wagon of the 1950s. In the 1960s and '70s, the emergence of post-war Japan as an industrial super power had us learning Japanese in our secondary schools and business-card etiquette in our universities.
John Doggett	Throughout the reformist, economic rationalist, era of 1980s and 90s, we decided to acknowledge our geographic reality as part of South East Asia and deregulated our economy and evolved our workforce to embrace the information age. We set ourselves up to take on the 21st Centuryand we survived the Global Financial Crisis in better shape than most of our contemporaries. Well, where do we go from here?
	Professor John Doggett, University of Texas Professor Doggett appears by arrangement with Saxton Speekers Bureau
SESSION 3	THE EVOLVING GLOBAL ECONOMY: FRAMING YOUR FUTURE
12:00pm	How can Local Government leverage the future of State economic growth for opportunities for WA and Local Councils? This session will explore small community economic growth, the flow-on effects of the resources sector to the State and the role of government and the private sector in the development of WA regional towns.
	Leigh Coleman, Chief Executive Officer, Many Rivers Microfinance Warren Pearce, Manager – North West, The Chamber of Minerals and Energy of WA Michael Campbell, Senior Consultant, AECgroup
1:00pm	Lunch
SESSION 4	CONCURRENT SESSIONS I
2.00pm	All delegates are asked to indicate session preference when registering to assist with venue clanning.
Governance	Focus on Metropolitan Reform
	In June 2011 the WA State Government appointed the Metropolitan Local Government Review Panel to undertake the task of considering the current structures and governance arrangements for Local Government in metropolitan Perth and recommending improvements to maximise benefits to the community. The Panel completed the review in July 2012 and submitted their report to the State Government. The final report made 30 recommendations, At the time of proparing this program the State Government had placed the report for public comment and requested feedback by 5 April 2013.
	This session will discuss the current state of play of Metropolitan Reform and the challenges ahead.
Governance	Focus on Relationship Management
	We've all come across them: they are the people who drain you of energy instead of enriching you, the people who pull you down instead of raising you up, the people who require more than they can provide; the negative, whining, needy, manipulative people who can turn a happy day into a living hell. No matter how good our people skills are in general, most of us have problems with dealing effectively with these kind of people. Even those with reelly sharp people skills often gef caught up in the polluting relationships (personal or professional) toxic people create.
	The good news is that there are effective ways to deal with toxic people and this session will provide a number of strategies to assist in these situations.
Regional	Focus on Regional Airports
Development	Airports are of crucial social and economic importance for Australia, particularly for regional and remote communities. Operating, maintaining, safeguarding and developing serodromes in a cost-effective and efficient manner, with limited resources, often poses a major challenge to Loca Governments. This session will address questions such as ownership, funding and management options for regional airports, the role of airports in economic development, how to manage the conflicts between airports and the surrounding community, and more importantly, what role does Local Government play?
Community and	Focus on Active Ageing
Planning	The State Government has released its Active Ageing Strategy and Local Governments are seeking options to support their ageing communities. Many Local Governments are looking at what intrastructure will be required over the next 20 years to support their ageing populations. This session will explore best practice and future trends.



2013 WESTERN AUSTRALIA LOCAL GOVERNMENT & TRADE EXHIBITION

3.15pm

Refreshments

4.00pm

Banners in the Terrace Awards

SESSION 5

THE NEW CUITURE



Tyler Hamilton was once one of the world's top-ranked cyclists—a fierce competitor renowned among his peers for his uncanny endurance and epic tolerance for pain. He started his career with the U.S. Postal Service team in the 1990s and quickly rose to become Lance Armstrong's most trusted leutenant, and a member of his inner circle. For the first three of Amstrong's record seven Tour de France victories, Hamilton was by Amstrong's side, clearing his way. But just weeks after Hamilton reached his own personal pinnacle—winning the gold medal at the 2004 Olympics—his career came to a sudden end: he was found guilty of doping and exiled from the sport.

Tyler Hamilton will explore how culture drives behaviour - not just in sports, but in business and in life - and how values can be easily compromised as a consequence.

5.30pm - 7.00pm Mayors and Presidents' Reception at Council House

osted by the Right Honourable the Lord Mayor Ms Lisa Scaffidi (by prior invitation); or the Sundowner in the Trade Pavilions.

FRIDAY 9 AUGUST

7.00am

Delegate Service Desk open

7,30am - 8,45am

Breakfast with Special Guest Ross Glendinning



Glendinning

Ross Glendinning is an Australian rules legend, amassing 325 goals in a 230 game career as a centre half-forward and centre half-back with the North Melbourne Football Club and West Coast Eagles from 1978 to 1988. A two-time winner of North Melbourne's Best and Fairest award, he won the Brownlow Medal in 1983 and was named centre half-back in the North Melbourne Football Club's Team of the Century. The inaugural captain of the West Coast Eagles, he won the club's goal kicking in 1987 and 1988; The Ross Glendinning Medal - awarded to the player judged best on ground in the Western Australian derby between West Coast and Fremantle each year - is named in his honour. Ross was inducted into the Australian Football Half of Fame in 2000 and the WA Football Hall of Fame in 2004.

Ross Glendinning appears by arrangement with Saxton Speakers Bureau

SESSION 6

THE POWER OF VISION

9.00am



Mike Munro has led a life of remarkable persistence; through humble yet shocking beginnings: life in a monastery and physical and mental abuse at the hands of an alcoholic mother. Munro's passion for life, his shaping of his own destiny and his will to go on despite odds seemingly insurmountable, are characteristics we might all aspire to.

Mike Munro appears by arrangement with Saxton Speakers Bure

Mike Munro

10.15am

SESSION 7

OUR FUTURE, OUR CHOICE

10.45am

Things are changing at a pace never before experienced. Society is such that affluence is the norm, and social worth seems to be measured in "Apps" and "Gadgets". Our language is evolving through a mix of stang and text shorthand and planet earth is drowning in melted ice caps and choking on carbon. Population is swarming in cities, yet everywhere people are lonely and isolated. As the melting pot boils, tolerance and compassion take a back seat to violence and bigotry. Is this the future of Australia?

Hear from three young leaders who are doing something in the present to ensure a better future.

Anna Johnson, Chair, Young UN Women Australia (WA) Tim Kenworthy, Chief Executive Officer, Useful Inc. Akram Azimi, 2013 Young Australian of the Year

Akram Azimi appears courtesy of the Australia Day Council of WA

12.30pm

Lunch

FUTURE

ESSION 8	CONCURRENT SESSIONS II
.30pm	All delegates are asked to indicate session preference when registering to assist with venue planning.
Bovernance	Focus on Relationship Management (Repeat from Thursday)
	We've all come across them: they are the people who drain you of energy instead of enriching you, the people who pull you down instead of raising you up, the people who require more than they can provide; the negative, whining, needy, manipulative people who can turn a happy day into a living hell. No matter how good our people skills are in general, most of us have problems with dealing effectively with these kind of people. Even those with really sharp people skills often get caught up in the polluting relationships (personal or professional) toxic people create.
	The good news is that there are effective ways to deal with toxic people and this session will provide a number of strategies to assist in these situations.
Governance	Focus on Integrated Strategic Planning
	The State Government has regulated the requirement for Local Governments to undertake an integrated Strategic Planning process that includes the requirement to prepare Strategic Community Plans and Corporate Business Plans. This session will explore these plans and focus on the preparation of these plans is much more than a compliance requirement, and outline the benefits of the integrated approach.
Community and	Focus on Community Disaster Resilience
Planning	Local Government is responsible under the Emergency Management Act 2005 for recovery after an emergency event. The State Government is proposing sweeping changes to the way recovery is managed in WA, which will impact on Local Government. This workshop will focus upstream on the importance of developing resilience in communities; communication; and, businesses' continuity planning.
Community and	Focus on Native Title
Planning	This workshop will provide an update on the Native Title settlement process and commence a dialogue about opportunities for working together into the future. Hear from Professor Len Colland, Australian Research Fellow, University of Western Australia, who is leading a project to create an understanding of local indigenous geography and contribute towards environmental tourism and reconciliation.
.45pm	Refreshments
1.15pm -	CONVENTION KEYNOTE ADDRESS
	Private Damien Thomlinson
	The story of Private Damien Thomlinson, an Australian veteran of the Afghanistan war, is one that has touched and inspired people around the world.
25)	It was while serving in Afghanistan with the 2nd Commando Regiment that Pte Thornlinson's life was changed forever. On 3 April 2009 whilst on night patrol in the Tarin Kowt District of South Afghanistan, Damien's unit drove over an improvised Taiban bomb. Damien suffered homendous injuries in the explosion, which resulted in both of his legs being amputated. The damage to his body was so severe; it is a miracle he wasn't killed.
Private Damien Thomilinson	Damien's positive attitude and impressive triumph against adversity has seen him become an inspirational mentor to many other wounded soldiers and their families, whose support networks he is committed to strengthening and publicising. Above all, Pte Thominson's incredible journey stands as proof that no challenge is too great and that the ANZAC spirit truly is alive and well.
	Pte Thominson appears by arrangement with Saxton Speckers Bureau
.30pm	Close of the 2013 Local Government Convention
.00pm - 11.30pm	Pre-Dinner Drinks and Gala Dinner, PCEC BelleVue Ballroom



2013 WESTERN AUSTRALIA LOCAL GOVERNMENT & TRADE EXHIBITION

ONLINE CONVENTION REGISTRATION

Log on to www.walga.asn.au - then go to the 2013 Convention and Trade Exhibition to complete your registration online.

Full delegate fees cover the daily conference program, lunches and refreshments, the Opening Reception on Wednesday 7 August and the Sundowner on **Thursday 8 August**.

The Convention Gala dinner on Friday evening is optional, and a ticket fee applies.

CONVENTION FEES

Prices are per person and are all inclusive of GST.

Deadline for all Registrations is Tuesday, 2 July 2013

Full Delegate \$1,375

WALGA Life Members Complimentary

(excluding Gala Dinner)

Day: Thursday 8 August \$725 (includes Sundower)

Day: Friday 9 August \$670 Convention Gala Dinner \$190

Opening Reception (Wednesday) \$50 for partners and guests

Sundowner (Thursday) \$50 for partners and guests

Convention Breakfast \$88 ALGWA Breakfast \$56

Partner Tours Individual tour fees as listed

Local Government Officer Sessions -

see www.walga.asn.au - Convention link for full details

Elected Member Professional Development – see enclosed leaflet for details.

Registration cancellations must be advised in writing prior to the deadline date of Tuesday 2 July 2013. Thereafter full fees are payable, or alternatively a registration may be transferred to another member of Council - to be advised in writing.

SPECIAL REQUIREMENTS

Any special dietary requirements, mobility or any other special needs should be indicated on the registration form - WALGA will use its best endeavours to meet these requests.

ACCOMMODATION

A range of accommodation options were issued to Councils in December, and hotel booking forms and details are available on www.walga.asn.au. Reservations are to be made direct and please note that city hotels have limited guest parking so clarify these arrangements when booking.

INTER-VENUE TRANSFERS

Coach transfers will be provided for the Mayors and Presidents' Reception at Council House on Thursday, collecting guests from Mounts Bay Road (near Mill Street intersection) - with returns to both the Perth Convention & Exhibition Centre and CBD hotels, as required.

A limited service will similarly be provided between CBD hotels and the Perth Convention & Exhibition Centre for the **Gala Dinner** on Friday evening.

The convenient, free and frequent bus services operating within the CBD is again recommended for transfers between city hotels and the Perth Convention & Exhibition Centre – for detailed information on these services go to www.transperth.wa.gov.au - and hotel staff can offer some local advice to guests.

The limited transfer schedule will be displayed at the Delegate Service Desk.

PERTH CONVENTION & EXHIBITION CENTRE PARKING

For those requiring daily parking, WALGA can arrange for a multi-entry (24 hour access) parking space in the underground car park at the Perth Convention & Exhibition Centre at a daily cost of \$32. Parking space requests must be indicated on the registration form – please note the non-extendable deadline for these requests is Tuesday 2 July 2013.

ENQUIRIES

Ulla Wolter WALGA Marketing and Events Officer

T (08) 9213 2000 | F (08) 9322 2611 | E registration@walga.asn.au

Information in this brochure is correct at time of printing but may be subject to change

FUTURE FOCUS



WALGA PROFESSIONAL DEVELOPMENT OPPORTUNITIES

The following WALGA training courses are offered in Porth during Monday, 5 August to Tuesday, 13 August to coincide with the 2013 Local Government Convention.

PRE CONVI	ENTION	VENIUE	COST
Mondøy, 5 Aug 9.00am - 4.30pm	Participate in Local Government Emergency Management (For Elected Members and Officers) Participate in Local Government Emergency Management Preparation provides the foundation to increase Local Governments' knowledge of their preparation and planning responsibilities under the Emergency Management Act 2005. The aim of the course is to assist Local Government to initiate, coordinate and manage Local Government emergency management planning activities under the Emergency Management Act 2005.	Adina Aparlment Hotel (Canning Room)	NO COST
Monday, 5 Aug 9.00am - 4.30pm	Councillor Roles and Responsibilities (For Elected Members) Councillor Roles and Responsibilities covers the behaviours and actions required of elected members in meeting their roles and responsibilities. Using legislation as its basis, the course explores in practical ways how the framework of laws, regulations, and codes create clear paths that guide the steps of elected members and help them to carve out a successful role at council and within the community.	Adina Aparlment Hotel (Avon Room)	\$395 (GST exempt
Tuesday, 6 Aug 9.00am - 4.30pm	Manage Recovery Activities for Local Government (For Elected Members and Officers) Manage Recovery Activities for Local Government provides the foundation to increase Local Governments' knowledge of their recovery responsibilities under the Emergency Management Act 2005. The aim of the course is to assist Local Government to initiate, coordinate and manage Local Government recovery activities under the Emergency Management Act 2005.	Adina Aparlment Hotel (Canning Room)	NO COST
Tuesday, 6 Aug 9.00am - 4.30pm	Effective Community Leadership (For Elected Members) Effective Community Leadership principally explores the personal attributes needed by elected members to perform their role in Local Government. The course introduces leadership concepts and the behaviours required of elected members in their role as leaders of council and prominent leaders in the community.	Adina Apartment Hotel (Avon Room)	\$395 (GST exempt
CONVENTI	ON	VENUE	COST
Wednesday, 7 Aug 9.00am - 4.30pm	Professionally Speaking (For Elected Members) Professionally Speaking for how to deal with communication minefleids — everything from media interviews to hostile public meetings) is an interactive workshop specifically designed to get participants 'battle-ready' and offers practical techniques for handling unfamiliar public speaking situations with confidence and aplomb. While the focus of the session is on demystifying the media and getting the best result from every media opportunity, these skills can also be effectively used in other business settings. Presented by Award Winning TV Journalist, Andrea Burns.	WALGA Boardroom	\$450 (+GST)
POST CON	IVENTION	VENUE	COST
Saturday, 10 Aug 9.00am - 4.30pm	Meeting Procedures and Debating (For Elected Members) Meeting Procedures and Debating is specifically designed for both experienced and newly elected members who wish to enhance their meeting skills. Concentrating on knowledge of meeting procedures and high level debating techniques, this course is a practical tool kit for those who attend council and committee meetings.	WALGA Boardroom	\$395 (+GST)
Monday, 12 Aug 9.00am - 4.30pm	Change Management (For Elected Members) Change Management includes planning for and initiating organisational change. It stresses the leadership role of the Council in sponsoring change and recognises that there is a need for the Council and the CEO to work together to achieve significant change. Relevant sections of the Local Government Act 1995 are explained so that Elected Members have a sound basis to choose the right option for guiding the organisation and the community through change.	WALGA Boardroom	\$395 (GST exempt
Tuesday, 13 Aug 9.00am - 4.30pm	Policy Development (For Elected Members) Policy Development outlines the process for effective policy development needed by Elected Members to perform their role in local government. Being in public life places obligations on Elected Members to understand the wider issues associated with their role so that they meet community expectations whilst operating within legislative and regulatory constraints. Major issues impacting on policy are analysed, interpreted and integrated through the development phase.	WALGA Boardroom	\$395 (GST exempt

To register interest in any of the above mentioned training courses, please complete the Registration Form, along with a PO number, and return to the Training Coordinator via email at training@walga.asn.au or fax (08) 9486 9100.

Declaration of financial / conflict of interests to be recorded prior to dealing with each item.

10.3.5 WALGA Membership 2013-2014

Previous Items Nil

Responsible Officer Chief Executive Officer Service Area Office of the CEO

File Reference

Applicant N/A Owner N/A

Attachment 1 Overview – WALGA Membership 2013-2014

PURPOSE

1. To note the Shire of Kalamunda's membership of the Western Australian Local Government Association ("WALGA") and use of its products and services.

BACKGROUND

2. At the Ordinary Council Meeting on 22 April 2013, it was resolved (OCM 47/2013):

"That Council:

- 1. Requests the Acting Chief Executive Officer prepare a report outlining:
 - The costs associated with the Shire affiliation with WALGA.
 - The services that are provided by the Western Australian Local Government Association ("WALGA") to the Shire of Kalamunda."

DETAILS

- 3. WALGA is a private and independent entity which represents and supports Local Governments. It operates as a membership-based organisation, with funding coming from membership subscriptions, commercial operations and grants. WALGA lobbies and negotiates on behalf of 140 Local Governments in Western Australia.
- 4. Associate Membership of WALGA provides access to further programs and services, which Local Governments can subscribe to. It is not possible to access these without Associate Membership.
- 5. Membership and subscriptions are reviewed annually by the Shire and in 2012 a comprehensive review was undertaken and all subscriptions which were no longer relevant were discontinued. The largest of these subscriptions was the Employee Relations Service (Workplace Subscriptions) which has a forecast cost of \$13,159 for 2013/2014. Those subscriptions remaining are deemed to be essential to the effective running of the Shire.

- 6. A review of the Shire's membership and subscription information is shown at (Attachment 1). This includes:
 - Associate Membership and Subscription forecasted costs for 2013/2014 (and comparative costs for 2012-2013).
 - Information on programs not currently subscribed.
 - Complimentary services, included as part of the Shire's Associate Membership.
- 7. Senior WALGA staff regularly consult with Ministers, politicians and senior bureaucrats and negotiate supplier agreements with senior executives of organisations with the capacity to deliver statewide services. As the peak lobbying and advocacy organisation, it has a strong influence on how policy decisions are made that affect the sector.
- 8. Membership to WALGA enables the Shire to participate in Strategic Regional Forums, State Council meetings and the East Metropolitan Zone meetings. The appointment of Council Delegates (and Deputy Delegates) to the East Metropolitan Zone is reviewed every two years, following the Local Government elections.
- 9. WALGA's vision is to assist Local Government in WA to:
 - Be built on good governance, autonomy, local leadership, democracy, community engagement and diversity.
 - Have the capacity to provide economically, socially and environmentally sustainable services and infrastructure that meet the needs of their communities.

STATUTORY AND LEGAL CONSIDERATIONS

10. Nil.

POLICY CONSIDERATIONS

11. Nil.

COMMUNITY ENGAGEMENT REQUIREMENTS

12. No community engagement is required as membership of WALGA is considered an operational matter.

FINANCIAL CONSIDERATION

13. Although there has been a increase in membership and subscription costs, it is considered that this is minimal and will be offset by cost savings as a result of the Shire's access to WALGA's network of suppliers.

STRATEGIC COMMUNITY PLAN

Strategic Planning Alignment

14. Kalamunda Advancing: Strategic Community Plan to 2023

OBJECTIVE 6.7 – To provide a business environment that strives for continuous improvement through the use of highly effective business systems and processes.

Strategy 6.7.3

Implement best practice initiatives and plans through benchmarking, networking and scans of the external environment.

SUSTAINABILITY

Social Implications

15. There are no social implications.

Economic Implications

16. There are no economic implications.

Environmental Implications

17. There are no environmental implications.

RISK MANAGEMENT CONSIDERATIONS

18. If the Shire of Kalamunda were to discontinue membership of WALGA, it is considered that there would be a substantial increase in costs and impact on projects.

OFFICER COMMENT

- 19. Membership of WALGA grants access to its programs and services which are essential tools for the Shire. Those programs to which the Shire subscribes are vital, such as the Procurement Service, in providing the ability to leverage WALGA's purchasing power and network to provide best outcome (including financially).
- The Shire will continue to monitor, on an annual basis, its subscription to the programs and services available as a member of WALGA.

Voting Requirements: Simple Majority

RECOMMENDATION

That Council:

1. Notes the Shire of Kalamunda's Associate Membership of WALGA and

subscriptions to its services and programs (Attachment 1).

Moved: Cr Noreen Townsend

Seconded: Cr Bob Emery

Vote: <u>For</u> <u>Against</u>

Cr Allan Morton Cr John Giardina
Cr Noreen Townsend Cr Frank Lindsey
Cr Bob Emery Cr Martyn Cresswell
Cr Sue Bilich Cr Dylan O'Connor

As the vote was 4/4 the Chairman in accordance with Section 5.21 (3) of the Local Government Act 1995 exercised her right to cast a second vote. The Presiding Person cast her second vote against the Recommendation; the motion was therefore lost 4/5.

A Councillor had foreshadowed an alternative motion the Chairman requested the Councillor provide details of the alternative motion. This motion is as follows:

RESOLVED OCM 105/2013

RECOMMENDATION

That Council:

1. Defer a decision on WALGA membership pending a further report on cost

analysis to be presented to the August OCM.

Moved: Cr John Giardina

Seconded: Cr Frank Lindsey

Vote: <u>For</u> <u>Against</u>

Cr John Giardina Cr Allan Morton


Cr Frank Lindsey Cr Noreen Townsend

Cr Martyn Cresswell Cr Bob Emery
Cr Dylan O'Connor CARRIED (5/3)

Cr Sue Bilich

Attachment 1

WALGA Membership



Programs and Servi	ces – Subscribed	2013/2014 FORECAST (Ex GST)	FOR 2012/13 (Inc GST)
Associate Membership Subscription	As well as being essential, in order to gain access to WALGA programs and services, Associate Membership provides the Shire with access to the network of the State's 140 Local Governments. Advocacy. Key aims include advocating for appropriate legislative and regulatory reform as it relates to the provision of effective local governance. As well as the facilitation, coordination and advocacy of sector wide issues with a particular focus on Local Government reform and regional service delivery. The Association plays an important advocacy and representative role in ensuring Local Government views on these issues are heard and considered by other spheres of Government.	FORECAST	
	in WALGA's Strategic Regional Forums, the East Metropolitan Zone and State Council meetings. These groups are designed to be representative of member local governments. The State Council is the overarching decision making representative body of all member Councils, particularly for sector-wide policy making and strategic planning.		
	The East Metropolitan Zone enables geographically aligned members to come together to discuss and agree input into policy formation, regional issues and to elect delegates to the State Council.		
	Events. Throughout the year, members have access to WALGA events, such as breakfasts with key stakeholders and the annual WA Local Government Convention. Training. The Shire has access to WALGA training.		
	Training. The Shire has access to WALGA training courses for elected members and staff. These cover subjects from the Diploma of Local		

Programs and Service	2013/2014 FORECAST (Ex GST)	FOR 2012/13 (Inc GST)	
	Government to Meeting Procedures and Debating.		
Procurement Handbook and Procurement Consultancy Services	Handbook is a guide for local governments in undertaking procurement and contract management. The Handbook is the pre-eminent procurement resource available to the sector and is the culmination of three years of research and development by leading procurement experts. It provides clear guidance on legislative requirements and best practice and is designed to assist Councils in achieving good governance, effective procurement and full compliance. Consultancy services include end-to-end tendering, strategic sourcing and probity reviews. Local governments benefit from accessing a team of independent procurement specialists to undertake their procurement functions, thereby ensuring full compliance, risk mitigation and optimal outcomes. Also provided are procurement related products and services including: Free copy of the new Procurement Handbook (value \$1,990) and complimentary access to all updates. Free telephone advisory service to assist with procurement enquiries and compliance with tender regulations. Free newsletters on contemporary procurement issues in the local government sector. Access to WALGA's comprehensive library of procurement resources, including specifications.	\$1,990.00	\$2,024.00
	10% discount off the price of all engagements with the Procurement Consultancy Service.		
Procurement Services – e- Quotes	As part of the Procurement Services (above), the Shire has access to eQuotes which allows the purchase of goods and services from 34 different panels that include or will include: Fuels and oil, legal services, plant and equipment, road making materials, audit services, playground equipment, operating leases and a range of other	\$10,000.00	n/a
	products and services. The providers of the software which manage this Procurement System for WALGA have now introduced an added package that will allow the Shire to manage its own Panels of Suppliers: such as the Building Maintenance Panels for painting, electrical, plumbing and all our other tendered suppliers for concrete pipes, asphalt and profiling etc. This service will be under a three year contract at a cost of \$10k per year and will provide the Shire with an online process to obtain and record quotations to ensure compliance with the		

Programs and Serv	2013/2014 FORECAST (Ex GST)	FOR 2012/13 (Inc GST)	
	Purchasing Policy.		
Local Laws Service	Provides guidelines, models and advice on the Local Law making process.	\$543.00	\$572.00
Complete Guide to the Local Government Act	All subscribing Councils are provided with one free update (both printed and CD-ROM subscription) to each of the "Complete Guide" manuals (Practice Notes, Forms & Pro Forma and Councillor Manual). This cost is for additional copies as per the Shire's current order.	\$1,208.00	\$1,272.70
ROMAN II Pavement Management Services	 ROMAN II includes the following components: The RAMM road asset management software by CJN Technologies. The dTIMS asset deterioration modeling software by Deighton Associates. Access to additional services such as pocket RAMM and future improvements. Free help desk services. Access to training services. One free mentoring session. Access to a pool of approved ROMAN II consultants. Access to the ROMAN User Group. Secure data storage and back up. Interface with Main Roads data centre (IRIS). 	\$8,885.00	\$9,792.00
Tax Service	Through UHY Haines Norton, provides specialized taxation support for local governments, including reference materials, training programs and online enquiry services.	\$1,830.00	\$1,919.50
Local Biodiversity Program	Advice and technical support to local governments with local biodiversity conservation planning issues, access to specialist spatial environmental data and online decision support tools and training. Previously known as Perth Biodiversity Project. The annual WALGA Perth Biodiversity Project Subscription gives the Environmental team access to WALGA's environmental mapping database which currently provides more detail than ours. A review will be undertaken at the end of the next financial year to determine if this will continue to be required	\$2,590.00	\$2,740.65
TOTAL		\$57,940.00 Inc GST: \$63,734.00	\$50,871.64

Programs and Service	s – Not Subscribed	2013/2014
		(Ex GST)
Employee Relations Service (Workplace Solutions)	Provides employee relations and human resources management support and advice including:	(\$13,159) Not Subscribed
	 Advocacy and Representation in Industrial Commissions and Tribunals. Award Maintenance Service. Employee Relations Advice. Award & Agreement Interpretation. Regular HR Forums. Employee Relations Email Alerts and Information Bulletins. Access to employee relations resources on the Workplace Solutions website. Human Resources Policies. Local Government Remuneration Survey. 	Not Subscribed
Councils Online	 A centralised online portal developed specifically for WA local government. Unlike other planning software, Councils Online is a fit-for-purpose, non-vendor specific solution developed and owned by WALGA for the benefit of all Member Councils by providing: Business improvements and financial savings through improved quality and consistency of applications. Online preparation, lodgment and processing of Planning and Building applications. Online payments (catering for individual and monthly billing customers). Application tracking and reporting. Provides accessibility to the full spectrum of local government customers including: General Public; Small Businesses / Private Certifiers; and Registered Organisations (Builders / Developers). Single access point for applicants, 24 hours a day and seven days a week. 	Not Subscribed
Councils.com	Provision of web hosting and content management system to support an online presence. This new service is to be refreshed within the 2013-2014 year for subscribed members. This fee covers both the old LCC infrastructure and the new infrastructure hosting costs. Note that ancillary LCC services email, SMS and Gateways will be discontinued in 2013. Formerly known as Linking Councils & Communities Web.	Not Subscribed
Promotional and Marketing Levy	Contribution towards marketing strategies for sector wide promotion of local government.	Non Contributor

Complimentary Services		
Complete Guide to the Local Government Act	One set of updates for the full suite of resource materials on CD-RM and replacement pages for printed manuals	
2013 Local Government Directory	Two printed copies; one CD-ROM. [Additional copies usually purchased.]	
2013 Desk Calendar Pads	12	
Local Government News	Weekly newsletter	
Western Councillor	Monthly journal	

In addition, discounts and procurement benefits through WALGA's Preferred Supply Contracts and Business Services.

11.0	MOTIONS OF WHICH PREVIOUS NOTICE HAS BEEN GIVEN
11.1	Nil.
12.0	QUESTIONS BY MEMBERS WITHOUT NOTICE
12.1	Nil
13.0	QUESTIONS BY MEMBERS OF WHICH DUE NOTICE HAS BEEN GIVEN
13.1	Nil.
14.0	URGENT BUSINESS APPROVED BY THE PERSON PRESIDING OR BY DECISION
14.1	Cr Frank Lindsey had overlooked Item 5 and now requested a leave of absence from 5 to 6 August 2013 inclusive. This period covers the Audit & Risk Committee Meeting on 5 August 2013.
	RECOMMENDATION
	That Council:
	1. Grant leave of absence to Cr Lindsey for the period 5 to 6 August 2013 inclusive.
	RESOLVED OCM 106/2013
	Moved: Cr Allan Morton
	Seconded: Cr John Giardina
	Vote: CARRIED UNANIMOUSLY (8/0)
15.0	MEETING CLOSED TO THE PUBLIC
15.1	Nil.
16.0	CLOSURE
16.1	There being no further business, the Chairman declared the meeting closed at 7.15pm.
	I confirm these Minutes to be a true and accurate record of the proceedings of this Council.
	Signed: Chairman
	Dated this day of 2013